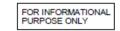
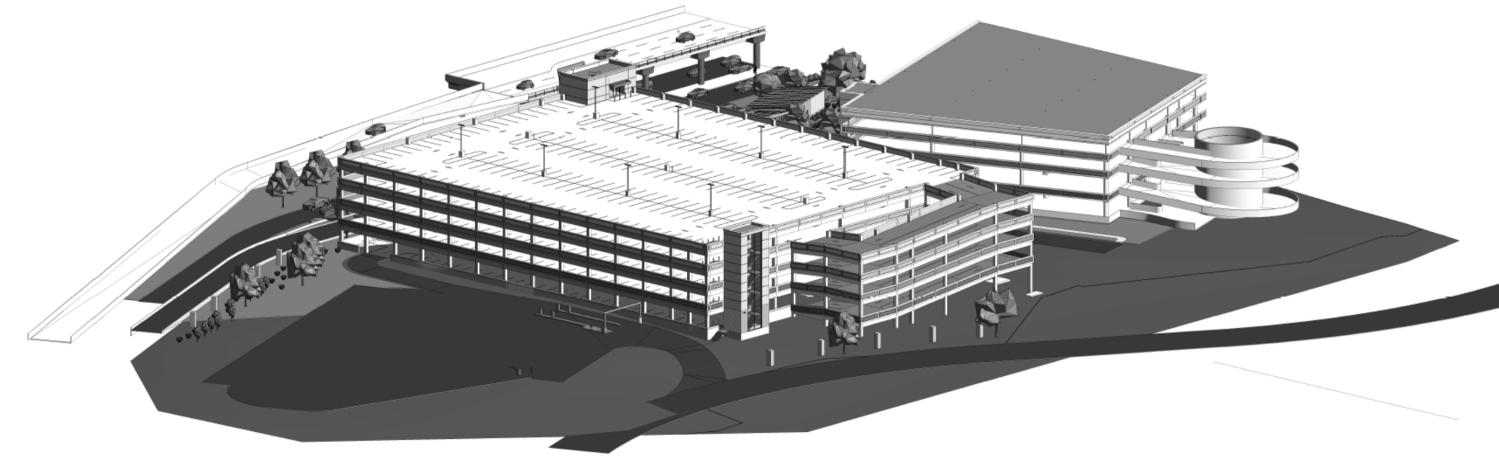


1) OVERALL 3D - NORTHEAST CORNER





Boise Airport EAST PARKING GARAGE 3201 W. AIRPORT WAY BOISE, ID 83705

CONTACT INFORMATION

ARCHITECTURE CSHQA 200 BROAD ST BOISE, IDAHO 83702 PHONE: (208) 343-4635 FAX: (208) 343-1858 CONTACT: MARTIN HAHLE, AIA EMAIL: martin.hahle@cshqa.com

www.cshqa.com ELECTRICAL CSHQA 200 BROAD ST. BOISE, IDAHO 83702 PHONE: (208) 343-4635 CONTACT: AMY K. DOCKTER, P.E

EMAIL: amy.dockter@cshqa.com PLUMBING / MECHANICAL CSHQA 200 BROAD ST.

> BOISE, IDAHO 83702 PHONE: (208) 343-4635 CONTACT: KENT R. ANDERSON, P.E. EMAIL: kent.anderson@cshqa.com

CSHQA 200 BROAD ST BOISE, IDAHO 83702 PHONE: (208) 343-4635 CONTACT: JOHN GRAGG EMAIL: john.gragg@cshqa.com

OWNER BOISE AIRPORT 3201 AIRPORT WAY, SUITE 1000 BOISE, ID 83705 PHONE: (208) 972-8392 CONTACT: MATT PETAJA EMAIL: mpetaja@cityofboise.org www.iflyboise.com

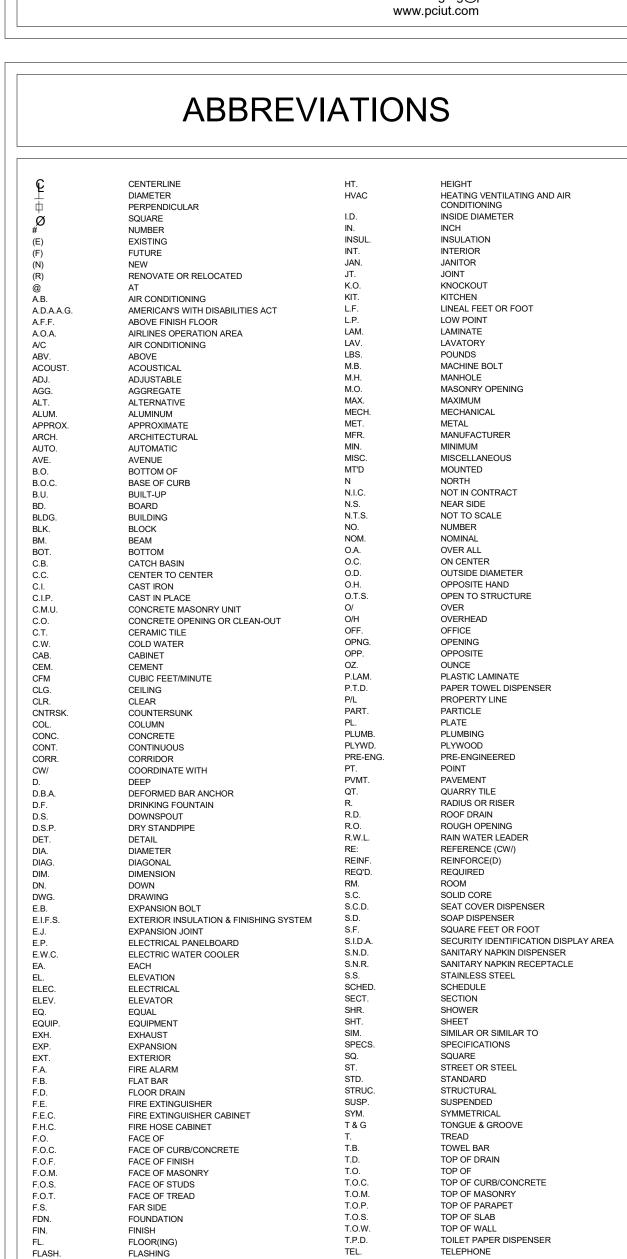
T-O ENGINEERS 2471 S. TITANIUM PLACE MERIDIAN, ID 83642 PHONE: (208) 433-1900 CONTACT: BRENDON DANIELS, P.E. EMAIL: bdaniels@to-engineers.com

www.to-engineers.com STRUCTURAL AND PARKING WALKER CONSULTANTS 5350 S. ROSLYN ST, STE 220 GREENWOOD VILLAGE, CO 80111 PHONE: (720) 458-1614 CONTACT: JARED BRANDAU, PE, SE

EMAIL: jbrandau@walkerconsultants.com

FIRE PROTECTION PROTECTION CONSULTANTS. INC. 1199 S. MAIN ST, SUITE 101 CENTERVILLE, UT 84014 PHONE: (801) 295-6070 CONTACT: GREG JONES EMAIL: greg@pciut.com

www.walkerconsultants.com



FOOT OR FEE

FIRE TREATED WOOI

GAUGE OR GAGE

HEADED ANCHOR STUD

HEADED CONCRETE ANCHOR

HANDICAPPED - A.D.A.A.G.

GALVANIZED

FOOTING

FURRING

GRAB BAR

GYPSUM

HOSE BIBB

HOT WATER

HORIZONTAL HOUR

HOLLOW METAL HIGH POINT

HIGH

GAS

FTW.

FURR

GYP.

H.A.S.

H.A.S.

H.B.

H.W.

HORIZ.

THICKNESS

THRESHOLD

VERIFY IN FIELD VENTILATION

WALL BEYOND

WIRE GLASS

WIRE GLASS

WORK POINT

WITH WITHOUT WOOD

WASTE RECEPTACLE

WELDED WIRE FABRIC

WATER-RESISTIVE BARRIER

UNIFORM BUILDING CODE

VINYL COMPOSITION TILE

UNLESS OTHERWISE NOTED

WATER CLOSET OR WALL COVERING

TYPICAL

VERTICAL

VESTIBULE

THRES

U.O.N

V.C.T.

W.GL.

W.P

W.R.

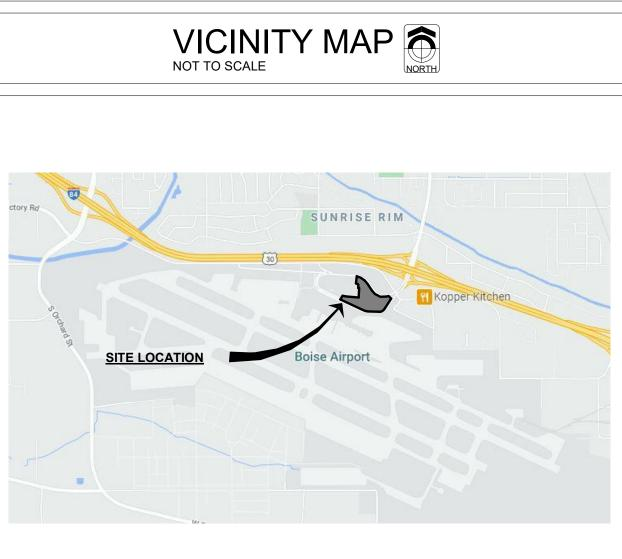
W.W.F

WRB



CONSTRUCT A NEW FIVE STORY PUBLIC PARKING GARAGE, INCLUDING IMPROVEMENTS TO THE SURROUNDING SITE. NEW MAJOR ITEMS INCLUDE THE PARKING STRUCTURE, SEVEN-LANE TOLL PLAZA, PARKING OFFICE, PEDESTRIAN BRIDGE, SURFACE PARKING, LANDSCAPING AND ROADWAY IMPROVEMENTS. THIS IS A PHASED PROJECT. THE PARKING OFFICE BUILDING WILL REQUIRE AN OCCUPANCY PERMIT APPROVED AFTER PHASE ONE IS COMPLETE. A SEPARATE BUILDING PERMIT WILL BE REQUIRED.

NOT TO SCALE



GENERAL NOTES

INTERNATIONAL BUILDING CODE (2018 IBC). ONS, REFERENCE, AND TYPICAL DETAILS OF CONSTRUCTION. THE DRAWINGS DO NOT FICULARLY DETAILED SHALL BE OF CONSTRUCTION SIMILAR TO PARTS THAT ARE
ER SCALED DRAWINGS. WHERE DISCREPANCIES OCCUR, THEY SHALL BE REPORTED
AWINGS TAKE PRECEDENCE OVER SMALLER SCALE DRAWINGS. IN TO THE FACE OF CONCRETE OR MASONRY AND TO THE FACE OF ROUGH OPENINGS. ACE OF STUD UNLESS OTHERWISE NOTED. D TO ROUGH OPENING OR CENTERLINE OF OPENING. APHIC MATERIAL INDICATION SHALL INDICATE MATERIAL TYPES AND ITEMS. SEE
NCY MUST BE NOTIFIED 10 WORKING DAYS IN ADVANCE FOR ALL RENOVATIONS THAT BESTOS CONTAINING MATERIALS. HE AMERICANS WITH DISABILITIES ACT ACCESSIBILITY GUIDELINES (A.D.A.A.G.), ICC/ANSI
DORS THAT COMPLY WITH THE 2018 IBC SECTION 1003.5/1010.1.6/1010.1.7. GS, NOTES WHICH DO NOT READ "N.I.C.", "EXISTING", OR "EXISTING TO REMAIN", OR "BY VHICH SHALL BE CONTRACTOR FURNISHED AND CONTRACTOR INSTALLED. RDANCE WITH THE MANUFACTURER'S RECOMMENDATIONS AND SPECIFICATIONS. OF CONSTRUCTION CLEAN AND FREE OF DEBRIS. AFTER CONSTRUCTION IS COMPLETE, FINAL CLEAN UP.
G CONDITIONS AND DIMENSIONS FOR ACCURACY PRIOR TO COMMENCING WITH THE IT TO THE ATTENTION OF THE ARCHITECT. S SHALL BE FIRE STOPPED IN ACCORDANCE WITH 2018 IBC SECTION 714.3.1.1 AND APPROPRIATE FOR THE WORK BEING PERFORMED. PAINTABLE SEALANT SHALL BE COPIES OF THE SPECIFIC FIRE-STOP SYSTEMS PROPOSED FOR USE IN THIS PROJECT TWO-HOUR SHAFTS AND FLOOR ASSEMBLIES, FOR APPROVAL AND INSPECTION USE BY SEMBLIES SHALL SHOW ALL REQUIRED COMPONENTS AND METHOD OF INSTALLATION GS AS SYSTEM BEING PENETRATED. RECEIVES A CERTIFICATE OF OCCUPANCY AND FIRE DEPARTMENT APPROVAL. UT VERIFYING LOCATION OF CONCRETE REINFORCING. PERMITS AND FEES NECESSARY TO EXECUTE THE INTENT OF THESE CONSTRUCTION
RNALLY ILLUMINATED BY THE PREMISES' WIRING, STORAGE BATTERIES AND, BE IN
REAS TO RECEIVE MILLWORK AND WALL-ATTACHED ITEMS AS SHOWN IN PLANS. SIDE WITHOUT THE USE OF A KEY OR ANY SPECIAL KNOWLEDGE OR EFFORT. 2018 IBC,
ER SUPPLY FOR EXIT ILLUMINATION SHALL NORMALLY BE PROVIDED BY THE PREMISES'
REQUIREMENTS, ROUTING, AND FIELD VERIFICATION. STING CONSTRUCTION, ALIGN FINISHED SURFACE OF NEW CONSTRUCTION WITH
ASSEMBLIES TO THE STRUCTURAL INSPECTOR FOR VERIFICATION OF TESTING/LISTING NSTRUCTION THEREWITH. H OWNER.
REQUIRE SEPARATE APPLICATION AND PLAN SUBMITTALS PRIOR TO PERFORMING APPROVED BY THE FIRE AND STRUCTURAL INSPECTORS PRIOR TO OCCUPANCY. ERS, OR DESIGN CLARIFICATIONS TO THOSE ITEMS REGULATED BY THE CODES MUST REVIEW AND APPROVAL PRIOR TO COMMENCING WITH ANY OF THE PROPOSED WORK
ED IN ACCORDANCE WITH 2018 IBC SECTION 808.1.1.1 AND ASTM C 635 AND ASTM C 636. /ITH 2018 I.B.C. SECTION 720. ER OPERABLE PARTS ON ACCESSIBLE DOORS SHALL HAVE A SHAPE THAT IS EASY TO
IIRE TIGHT GRASPING, PINCHING, OR TWISTING OF THE WRIST TO OPERATE. SUCH MAXIMUM ABOVE THE FLOOR OR GROUND. 2018 I.B.C. SECTION 1010.1.9. D IN CONCEALED SPACES UNLESS EVIDENCE OF COMPLIANCE WITH 2018 I.B.C. SECTION ECTOR FOR REVIEW AND APPROVAL. RESTRICTED BY COMBUSTIBILITY AND THE FLAME PROPAGATION PERFORMANCE 2018 I.B.C. SECTION 806. CONTRACTOR SHALL HAVE CERTIFICATE OF COMPLIANCE FOR
IG COMPLIANCE WITH THIS CODE SECTION AS APPLICABLE TO THIS PROJECT AVAILABLE JOB SITE EVIDENCE OF CODE COMPLIANCE OF RATING OF WALL AND CEILING FINISH IEW BY FIRE AND STRUCTURAL FIELD INSPECTORS IN ACCORDANCE WITH 2018 I.B.C.
LED IN UNDER-FLOOR AREAS, IN ATTIC SPACES AND ON ROOFS OR ELEVATED
H THE INTERNATIONAL MECHANICAL CODE. ARDWARE INTENDED FOR OPERATION BY THE OCCUPANT, INCLUDING SWITCHES THAT

	CONCRETE	T.O.W. XXX'-XX"	FOR \ SEE 1
	CONCRETE MASONRY		ACCE
	UNIT (NORMAL WEIGHT)	\bigwedge	REVIS
	SINGLE GLAZING		BLOC
	INSULATED GLAZING		PROF
			SWAL
	METAL, (LARGE SCALE DRAWING)		TREN
	METAL, (SMALL SCALE DRAWING)		AREA
	FRAMING LUMBER	—_Z—_	FLUS
	PLYWOOD		BUILD
	PARTICLE BOARD		STRU
	FINISH LUMBER	<u>2854'-0"</u>	ELEV
	GYPSUM BOARD		DRAV
	ACOUSTIC TILE/PANEL		
	BATT INSULATION		A61
	SEMI-RIGID INSULATION		
	RIGID INSULATION		AXX- X
<u> </u>			<u> </u>
	ASPHALT PAVING	1.XX-X	
A	WINDOW TYPE, 1 RE: A82 WINDOW TYPES	1 1 1 A21 1 1 1 1	INTERI SEE D\

EARTH

SAND FILL

POROUS FILL - GRAVEL

PROJECT DESCRIPTION

SITE MAP NOT TO SCALE

 $\langle 101 \rangle$

RE: A82 DOOR SCHEDULE

RE: A81 & I81 FINISH SCHEDULE

MATERIAL FINISH



PROJECT INFORMATION

Room name

OCCUPANT

FACTOR PER

IBC TABLE

LOAD

LOAD

1004.1.1

PROJECT ADDRESS:	3201 W. AIRPC	RT WA	Y, BC
CONSTRUCTION TYPE:	PARKING GAR PEDESTRIAN B		
OCCUPANCY GROUP:	PARKING GAR	AGE: S-	2, OF
ZONING:	C-3D		
APPLICABLE CODES: 2018 IBC (INCLUDING A 2018 INTERNATIONAL I 2017 IDAHO STATE PLU 2017 NATIONAL ELECT 2018 INTERNATIONAL I 2012 INTERNATIONAL I 2018 INTERNATIONAL I 2018 INTERNATIONAL I 2019 ICC A117.1 ADA	ENERGY CONS JMBING CODE RIC CODE (NEC FIRE CODE (IFC GREEN CONSTI MECHANICAL C	ERVATIO) ;) RUCTIO ODE (IN	О И С N СС 1С)
PARKING GARAGE SQUARE FO TOTAL BUILDING AREA			410
FLOOR		GROSS	S BLC
GROUND LEVEL SECOND LEVEL THIRD LEVEL FOURTH LEVEL FIFTH LEVEL		80,125 83,204 83,204 83,204 83,204 80,432	SF SF SF
PARKING OFFICE SQUARE FO	OTAGE: 1,545 S	SF	
OCCUPANT LOAD CALCULATIO	ON:		
S-2 (OPEN PARKING GARAGE	PER SECTION 4	406.5)	41

B (OFFICE BUSINESS AREA PER TABLE 1004.5)



MATERIALS & SYMBOLS

SHEET NOTE

_	RELATED SPECIFICATION DIVISION
_	RELATED SPECIFICATION SECTION
	SHEET NOTE, RE: SHEET NOTES LISTON CURRENT PAGE

WALL TYPE, RE: A21 OR WALL TYPES WITH VARIABLE HEIGHT, EE TOP OF WALL ELEVATION

CCESSORY/FIXTURE TYPE, RE: A42

REVISION KEY RE: REVISED BOX IN TITLE LOCK OF CURRENT PAGE

ROPERTY LINE WALE/FLOW LINE

RENCH DRAIN

REA DRAIN / CATCH BASIN

LUSH SURFACE MEETING

UILDING GRID LINE

TRUCTURE CENTERLINE

LEVATION POINT, CW/ CIVIL

RAWING MATCH LINE

BUILDING SECTION MARK REF (SEE DWG. #1 @ SHT. A61)

WALL SECTION MARK REF. (SEE DWG. #1 @ SHT. A63)

DETAIL REFERENCE (SEE DWG. #1 @ SHT. A71)

DETAIL SECTION MARK

TERIOR ELEVATIONS E DWG. #1 @ SHT. I51, I52, I53

ROOM NUMBER

ROOM NAME

150 SF/-

X-X-

100 SF

- INDICATES ACCESSORY USE — ACTUAL SQUARE FEET — OCCUPANCY TYPE

/AY, BOISE, ID 83705 : I-B, OFFICE: V-B GE, TOLL PLAZA: II-B : S-2, OFFICE: B

AND APPENDIX J - GRADING) ATION CODE (IECC)

S611

S621

S650

S900 3D VIEW

S901 3D VIEW

S620

SCHEDULE

CIP COLUMN DETAILS AND SCHEDULE

P/T BEAM AND GIRDER DETAILS

CIP COLUMN DETAILS

LAP SPLICE SCHEDULES

TION CODE (IGCC) (IMC) C)

410,169 SF <u>DSS BLDG.</u> 125 SF 204 SF 204 SF 204 SF

GENEF	AL	
G000	TITLE SHEET	S902
G111	CODE ANALYSIS	AG000
G112	ACCESSIBILITY DETAILS OFFICE CODE DATA	AG101 AG102
G120	GREEN CODE	AG102 AG103
G121	GREEN CODE	AG104
G122	GREEN CODE	AG105
G130	COMCHECK - GARAGE	AG501
G131		AG601
G171 G172	FLOOR, ROOF, CEILING ASSEMBLIES WALL ASSEMBLIES	AG602 AG603
0172		AG604
CIVIL		AG701
C0.1	TITLE	AG801
C0.2	NOTES	AG901
C1.0 C2.0	SITE SURVEY DEMOLITION PLAN	AG902
C2.0 C3.0	SITE PLAN	AG903 AG904
C3.1	SITE PAVEMENT PLAN	70004
		ARCHIT
C4.1		A101
C4.2	STORM DRAINAGE P&P 2	A102
C4.3	STORM DRAINAGE P&P 3	A103 A104
65.0	ÖVERALL GRADING PLAN	A104 A105
C5.1	GRADING PLAN 1	A201
C5.2	GRADING PLAN 2	A202
C5.3	GRADING PLAN 3	A401
C6.0	PHASING PLAN 1a	A410
C6.1 C6.2	PHASING PLAN 1b PHASING PLAN 2	A420 A422
C6.3	PHASING PLAN 3	A423
C6.4	PHASING PLAN 4	A424
C7.0	SIGNAGE & STRIPING PLAN	A425
C8.0	EROSION & SEDIMENT CONTROL PLAN 1	A430
C8.1	EROSION & SEDIMENT CONTROL PLAN 2	A431
LANDS	CAPE	A440 A441
L1.0	EXISTING LANDSCAPE PLAN	A442
L2.0	LANDSCAPE PLAN	A450
L2.1	LANDSCAPE PLAN 1	A451
L2.2	LANDSCAPE PLAN 2	A460
L2.3 L3.0	LANDSCAPE PLAN 3 LANDSCAPE DETAILS	A461
L3.0 L4.0	IRRIGATION PLAN	A462 A470
L4.1	IRRIGATION PLAN 1	A470
		A471
L4.2	IRRIGATION PLAN 2	/
L4.2 L4.3	IRRIGATION PLAN 2 IRRIGATION PLAN 3	
		A472
L4.3 L5.0	IRRIGATION PLAN 3 IRRIGATION DETAILS	
L4.3 L5.0 STRUC	IRRIGATION PLAN 3 IRRIGATION DETAILS TURAL	A472 A473 A474
L4.3 L5.0	IRRIGATION PLAN 3 IRRIGATION DETAILS TURAL	A472 A473 A474 A501
L4.3 L5.0 STRUC S001	IRRIGATION PLAN 3 IRRIGATION DETAILS TURAL GENERAL NOTES	A472 A473 A474 A501 A502
L4.3 L5.0 STRUC S001 S002 S100 S101	IRRIGATION PLAN 3 IRRIGATION DETAILS TURAL GENERAL NOTES POUR SEQUENCE FOUNDATION PLAN GROUND LEVEL STRUCTURAL PLAN	A472 A473 A474 A501 A502 A503
L4.3 L5.0 STRUC S001 S002 S100 S101 S102	IRRIGATION PLAN 3 IRRIGATION DETAILS TURAL GENERAL NOTES POUR SEQUENCE FOUNDATION PLAN GROUND LEVEL STRUCTURAL PLAN SECOND LEVEL STRUCTURAL PLAN	A472 A473 A474 A501 A502
L4.3 L5.0 STRUC S001 S002 S100 S101 S102 S103	IRRIGATION PLAN 3 IRRIGATION DETAILS TURAL GENERAL NOTES POUR SEQUENCE FOUNDATION PLAN GROUND LEVEL STRUCTURAL PLAN SECOND LEVEL STRUCTURAL PLAN THIRD LEVEL STRUCTURAL PLAN	A472 A473 A474 A501 A502 A503 A510
L4.3 L5.0 STRUC S001 S002 S100 S101 S102 S103 S104	IRRIGATION PLAN 3 IRRIGATION DETAILS TURAL GENERAL NOTES POUR SEQUENCE FOUNDATION PLAN GROUND LEVEL STRUCTURAL PLAN SECOND LEVEL STRUCTURAL PLAN	A472 A473 A474 A501 A502 A503 A510 A520 A521 A601
L4.3 L5.0 STRUC S001 S002 S100 S101 S102 S103	IRRIGATION PLAN 3 IRRIGATION DETAILS TURAL GENERAL NOTES POUR SEQUENCE FOUNDATION PLAN GROUND LEVEL STRUCTURAL PLAN SECOND LEVEL STRUCTURAL PLAN THIRD LEVEL STRUCTURAL PLAN FOURTH LEVEL STRUCTURAL PLAN	A472 A473 A474 A501 A502 A503 A510 A520 A521 A601 A602
L4.3 L5.0 STRUC S001 S002 S100 S101 S102 S103 S104 S105	IRRIGATION PLAN 3 IRRIGATION DETAILS TURAL GENERAL NOTES POUR SEQUENCE FOUNDATION PLAN GROUND LEVEL STRUCTURAL PLAN SECOND LEVEL STRUCTURAL PLAN THIRD LEVEL STRUCTURAL PLAN FOURTH LEVEL STRUCTURAL PLAN FIFTH LEVEL STRUCTURAL PLAN	A472 A473 A474 A501 A502 A503 A510 A520 A521 A601 A602 A603
L4.3 L5.0 STRUC S001 S002 S100 S101 S102 S103 S104 S105 S401 S402 S403	IRRIGATION PLAN 3 IRRIGATION DETAILS TURAL GENERAL NOTES POUR SEQUENCE FOUNDATION PLAN GROUND LEVEL STRUCTURAL PLAN SECOND LEVEL STRUCTURAL PLAN THIRD LEVEL STRUCTURAL PLAN FOURTH LEVEL STRUCTURAL PLAN FIFTH LEVEL STRUCTURAL PLAN STAIR/ELEVATOR #1 ENLARGED PLANS STAIR/ELEVATOR #1 ENLARGED PLANS	A472 A473 A474 A501 A502 A503 A510 A520 A521 A601 A602 A603 A604
L4.3 L5.0 STRUC S001 S002 S100 S101 S102 S103 S104 S105 S401 S402 S403 S404	IRRIGATION PLAN 3 IRRIGATION DETAILS TURAL GENERAL NOTES POUR SEQUENCE FOUNDATION PLAN GROUND LEVEL STRUCTURAL PLAN SECOND LEVEL STRUCTURAL PLAN THIRD LEVEL STRUCTURAL PLAN FOURTH LEVEL STRUCTURAL PLAN FIFTH LEVEL STRUCTURAL PLAN STAIR/ELEVATOR #1 ENLARGED PLANS STAIR/ELEVATOR #1 ENLARGED PLANS STAIR/ELEVATOR #1 ENLARGED PLANS	A472 A473 A474 A501 A502 A503 A510 A520 A521 A601 A602 A603
L4.3 L5.0 STRUC S001 S002 S100 S101 S102 S103 S104 S105 S401 S402 S403 S404 S410	IRRIGATION PLAN 3 IRRIGATION DETAILS TURAL GENERAL NOTES POUR SEQUENCE FOUNDATION PLAN GROUND LEVEL STRUCTURAL PLAN SECOND LEVEL STRUCTURAL PLAN THIRD LEVEL STRUCTURAL PLAN FOURTH LEVEL STRUCTURAL PLAN FOURTH LEVEL STRUCTURAL PLAN FIFTH LEVEL STRUCTURAL PLAN STAIR/ELEVATOR #1 ENLARGED PLANS STAIR/ELEVATOR #1 ENLARGED PLANS	A472 A473 A474 A501 A502 A503 A510 A520 A521 A601 A602 A603 A604 A605
L4.3 L5.0 STRUC S001 S002 S100 S101 S102 S103 S104 S105 S401 S402 S403 S404	IRRIGATION PLAN 3 IRRIGATION DETAILS TURAL GENERAL NOTES POUR SEQUENCE FOUNDATION PLAN GROUND LEVEL STRUCTURAL PLAN SECOND LEVEL STRUCTURAL PLAN THIRD LEVEL STRUCTURAL PLAN FOURTH LEVEL STRUCTURAL PLAN FOURTH LEVEL STRUCTURAL PLAN FIFTH LEVEL STRUCTURAL PLAN STAIR/ELEVATOR #1 ENLARGED PLANS STAIR/ELEVATOR #1 ENLARGED PLANS STAIR #2 ENLARGED PLANS	A472 A473 A474 A501 A502 A503 A510 A520 A521 A601 A602 A603 A604 A605 A606 PLUMB
L4.3 L5.0 STRUC S001 S002 S100 S101 S102 S103 S104 S105 S401 S402 S403 S404 S410 S411	IRRIGATION PLAN 3 IRRIGATION DETAILS TURAL GENERAL NOTES POUR SEQUENCE FOUNDATION PLAN GROUND LEVEL STRUCTURAL PLAN SECOND LEVEL STRUCTURAL PLAN THIRD LEVEL STRUCTURAL PLAN FOURTH LEVEL STRUCTURAL PLAN FOURTH LEVEL STRUCTURAL PLAN FIFTH LEVEL STRUCTURAL PLAN STAIR/ELEVATOR #1 ENLARGED PLANS STAIR/ELEVATOR #1 ENLARGED PLANS	A472 A473 A474 A501 A502 A503 A510 A520 A521 A601 A602 A603 A604 A605 A606 PLUMB P001
L4.3 L5.0 STRUC S001 S002 S100 S101 S102 S103 S104 S105 S401 S402 S403 S404 S410 S411 S412	IRRIGATION PLAN 3 IRRIGATION DETAILS TURAL GENERAL NOTES POUR SEQUENCE FOUNDATION PLAN GROUND LEVEL STRUCTURAL PLAN SECOND LEVEL STRUCTURAL PLAN THIRD LEVEL STRUCTURAL PLAN FOURTH LEVEL STRUCTURAL PLAN FOURTH LEVEL STRUCTURAL PLAN FIFTH LEVEL STRUCTURAL PLAN STAIR/ELEVATOR #1 ENLARGED PLANS STAIR/ELEVATOR #1 ENLARGED PLANS STAIR #2 ENLARGED PLANS STAIR #2 ENLARGED PLANS	A472 A473 A474 A501 A502 A503 A510 A520 A521 A601 A602 A603 A604 A605 A606 PLUMB P001 P101
L4.3 L5.0 STRUC S001 S002 S100 S101 S102 S103 S104 S105 S401 S402 S403 S404 S410 S411 S412 S413 S420 S421	IRRIGATION PLAN 3 IRRIGATION DETAILS TURAL GENERAL NOTES POUR SEQUENCE FOUNDATION PLAN GROUND LEVEL STRUCTURAL PLAN SECOND LEVEL STRUCTURAL PLAN THIRD LEVEL STRUCTURAL PLAN FOURTH LEVEL STRUCTURAL PLAN FOURTH LEVEL STRUCTURAL PLAN FIFTH LEVEL STRUCTURAL PLAN STAIR/ELEVATOR #1 ENLARGED PLANS STAIR/ELEVATOR #1 ENLARGED PLANS STAIR/ELEVATOR #1 ENLARGED PLANS STAIR/ELEVATOR #1 ENLARGED PLANS STAIR/ELEVATOR #1 ENLARGED PLANS STAIR #2 ENLARGED PLANS STAIR AND ELEVATOR DETAILS	A472 A473 A474 A501 A502 A503 A510 A520 A521 A601 A602 A603 A604 A605 A606 PLUMB P001 P101 P102
L4.3 L5.0 STRUC S001 S002 S100 S101 S102 S103 S104 S105 S401 S402 S403 S404 S410 S411 S412 S413 S420 S421 S422	IRRIGATION PLAN 3 IRRIGATION DETAILS TURAL GENERAL NOTES POUR SEQUENCE FOUNDATION PLAN GROUND LEVEL STRUCTURAL PLAN SECOND LEVEL STRUCTURAL PLAN THIRD LEVEL STRUCTURAL PLAN FOURTH LEVEL STRUCTURAL PLAN FOURTH LEVEL STRUCTURAL PLAN FIFTH LEVEL STRUCTURAL PLAN STAIR/ELEVATOR #1 ENLARGED PLANS STAIR/ELEVATOR #1 ENLARGED PLANS STAIR #2 ENLARGED PLANS STAIR AND ELEVATOR DETAILS STAIR AND ELEVATOR DETAILS	A472 A473 A474 A501 A502 A503 A510 A520 A521 A601 A602 A603 A604 A605 A606 PLUMB P001 P101
L4.3 L5.0 STRUC S001 S002 S100 S101 S102 S103 S104 S105 S401 S402 S403 S404 S410 S411 S412 S413 S420 S421 S422 S423	IRRIGATION PLAN 3 IRRIGATION DETAILS TURAL GENERAL NOTES POUR SEQUENCE FOUNDATION PLAN GROUND LEVEL STRUCTURAL PLAN SECOND LEVEL STRUCTURAL PLAN SECOND LEVEL STRUCTURAL PLAN FOURTH LEVEL STRUCTURAL PLAN FOURTH LEVEL STRUCTURAL PLAN FIFTH LEVEL STRUCTURAL PLAN STAIR/ELEVATOR #1 ENLARGED PLANS STAIR/ELEVATOR #1 ENLARGED PLANS STAIR #2 ENLARGED PLANS STAIR AND ELEVATOR DETAILS STAIR AND ELEVATOR DETAILS STAIR AND ELEVATOR DETAILS	A472 A473 A474 A501 A502 A503 A510 A520 A521 A601 A602 A603 A604 A605 A606 PLUMB P001 P101 P102 P103
L4.3 L5.0 STRUC S001 S002 S100 S101 S102 S103 S104 S105 S401 S402 S403 S404 S410 S411 S412 S413 S420 S421 S422	IRRIGATION PLAN 3 IRRIGATION DETAILS TURAL GENERAL NOTES POUR SEQUENCE FOUNDATION PLAN GROUND LEVEL STRUCTURAL PLAN SECOND LEVEL STRUCTURAL PLAN THIRD LEVEL STRUCTURAL PLAN FOURTH LEVEL STRUCTURAL PLAN FOURTH LEVEL STRUCTURAL PLAN FIFTH LEVEL STRUCTURAL PLAN STAIR/ELEVATOR #1 ENLARGED PLANS STAIR/ELEVATOR #1 ENLARGED PLANS STAIR #2 ENLARGED PLANS STAIR AND ELEVATOR DETAILS STAIR AND ELEVATOR DETAILS	A472 A473 A474 A501 A502 A503 A510 A520 A521 A601 A602 A603 A604 A605 A606 PLUMB P001 P101 P101 P102 P103 P104
L4.3 L5.0 STRUC S001 S002 S100 S101 S102 S103 S104 S105 S401 S402 S403 S404 S410 S411 S412 S413 S420 S421 S422 S423 S424	IRRIGATION PLAN 3 IRRIGATION DETAILS TURAL GENERAL NOTES POUR SEQUENCE FOUNDATION PLAN GROUND LEVEL STRUCTURAL PLAN SECOND LEVEL STRUCTURAL PLAN FOURTH LEVEL STRUCTURAL PLAN FOURTH LEVEL STRUCTURAL PLAN FOURTH LEVEL STRUCTURAL PLAN FIFTH LEVEL STRUCTURAL PLAN STAIR/ELEVATOR #1 ENLARGED PLANS STAIR/ELEVATOR #1 ENLARGED PLANS STAIR/ELEVATOR #1 ENLARGED PLANS STAIR/ELEVATOR #1 ENLARGED PLANS STAIR/ELEVATOR #1 ENLARGED PLANS STAIR #2 ENLARGED PLANS STAIR AND ELEVATOR DETAILS STAIR AND ELEVATOR DETAILS STAIR AND ELEVATOR DETAILS STAIR AND ELEVATOR DETAILS	A472 A473 A474 A501 A502 A503 A510 A520 A521 A601 A602 A603 A604 A605 A606 PLUMB P001 P101 P102 P103 P104 P105 P420
L4.3 L5.0 STRUC S001 S002 S100 S101 S102 S103 S104 S105 S401 S402 S403 S404 S410 S411 S412 S413 S420 S421 S422 S423 S424 S430 S431 S432	IRRIGATION PLAN 3 IRRIGATION DETAILS TURAL GENERAL NOTES POUR SEQUENCE FOUNDATION PLAN GROUND LEVEL STRUCTURAL PLAN SECOND LEVEL STRUCTURAL PLAN FOURTH LEVEL STRUCTURAL PLAN FOURTH LEVEL STRUCTURAL PLAN FOURTH LEVEL STRUCTURAL PLAN STAIR/ELEVATOR #1 ENLARGED PLANS STAIR/ELEVATOR #1 ENLARGED PLANS STAIR/ELEVATOR #1 ENLARGED PLANS STAIR/ELEVATOR #1 ENLARGED PLANS STAIR #2 ENLARGED PLANS STAIR AND ELEVATOR DETAILS STAIR AND ELEVATOR DETAILS PED BRIDGE FOUNDATION AND DECK PED BRIDGE ROOF PLANS AND DETAILS PEDESTRIAN BRIDGE DETAILS	A472 A473 A474 A501 A502 A503 A510 A520 A521 A601 A602 A603 A604 A605 A606 PLUMB P001 P101 P101 P102 P103 P104 P105
L4.3 L5.0 STRUC S001 S002 S100 S101 S102 S103 S104 S105 S401 S402 S403 S404 S410 S411 S412 S413 S420 S421 S422 S423 S424 S423 S424 S430 S431 S432 S433	IRRIGATION PLAN 3 IRRIGATION DETAILS TURAL GENERAL NOTES POUR SEQUENCE FOUNDATION PLAN GROUND LEVEL STRUCTURAL PLAN SECOND LEVEL STRUCTURAL PLAN FOURTH LEVEL STRUCTURAL PLAN FOURTH LEVEL STRUCTURAL PLAN FOURTH LEVEL STRUCTURAL PLAN FIFTH LEVEL STRUCTURAL PLAN STAIR/ELEVATOR #1 ENLARGED PLANS STAIR/ELEVATOR #1 ENLARGED PLANS STAIR/ELEVATOR #1 ENLARGED PLANS STAIR/ELEVATOR #1 ENLARGED PLANS STAIR #2 ENLARGED PLANS STAIR AND ELEVATOR DETAILS STAIR AND ELEVATOR DETAILS PED BRIDGE FOUNDATION AND DECK PED BRIDGE ROOF PLANS AND DETAILS PEDESTRIAN BRIDGE DETAILS	A472 A473 A474 A501 A502 A503 A510 A520 A521 A601 A602 A603 A604 A605 A606 PLUMB P001 P101 P102 P103 P104 P105 P420
L4.3 L5.0 STRUC S001 S002 S100 S101 S102 S103 S104 S105 S401 S402 S403 S404 S410 S411 S412 S413 S420 S421 S422 S423 S424 S423 S424 S430 S431 S432 S433 S440	IRRIGATION PLAN 3 IRRIGATION DETAILS TURAL GENERAL NOTES POUR SEQUENCE FOUNDATION PLAN GROUND LEVEL STRUCTURAL PLAN SECOND LEVEL STRUCTURAL PLAN SECOND LEVEL STRUCTURAL PLAN FOURTH LEVEL STRUCTURAL PLAN FOURTH LEVEL STRUCTURAL PLAN FOURTH LEVEL STRUCTURAL PLAN STAIR/ELEVATOR #1 ENLARGED PLANS STAIR/ELEVATOR #1 ENLARGED PLANS STAIR #2 ENLARGED PLANS STAIR AND ELEVATOR DETAILS STAIR AND ELEVATOR DETAILS STAIR AND ELEVATOR DETAILS STAIR AND ELEVATOR DETAILS STAIR AND ELEVATOR DETAILS PED BRIDGE FOUNDATION AND DECK PED BRIDGE ROOF PLANS AND DETAILS PEDESTRIAN BRIDGE DETAILS PEDESTRIAN BRIDGE DETAILS PARKING OFFICE PLANS	A472 A473 A474 A501 A502 A503 A510 A520 A521 A601 A602 A603 A604 A605 A606 PLUMB P001 P101 P101 P102 P103 P104 P105 P420 P430 P440 P701
L4.3 L5.0 STRUC S001 S002 S100 S101 S102 S103 S104 S105 S401 S402 S403 S404 S410 S411 S412 S413 S420 S421 S422 S423 S424 S423 S424 S430 S431 S432 S433 S440 S441	IRRIGATION PLAN 3 IRRIGATION DETAILS	A472 A473 A474 A501 A502 A503 A510 A520 A521 A601 A602 A603 A604 A605 A606 PLUMB P001 P101 P102 P103 P104 P102 P103 P104 P105 P420 P430 P440 P701 P801
L4.3 L5.0 STRUC S001 S002 S100 S101 S102 S103 S104 S105 S401 S402 S403 S404 S410 S411 S412 S413 S420 S421 S422 S423 S424 S423 S424 S430 S431 S432 S433 S440	IRRIGATION PLAN 3 IRRIGATION DETAILS TURAL GENERAL NOTES POUR SEQUENCE FOUNDATION PLAN GROUND LEVEL STRUCTURAL PLAN SECOND LEVEL STRUCTURAL PLAN SECOND LEVEL STRUCTURAL PLAN FOURTH LEVEL STRUCTURAL PLAN FOURTH LEVEL STRUCTURAL PLAN FOURTH LEVEL STRUCTURAL PLAN STAIR/ELEVATOR #1 ENLARGED PLANS STAIR/ELEVATOR #1 ENLARGED PLANS STAIR #2 ENLARGED PLANS STAIR AND ELEVATOR DETAILS STAIR AND ELEVATOR DETAILS STAIR AND ELEVATOR DETAILS STAIR AND ELEVATOR DETAILS STAIR AND ELEVATOR DETAILS PED BRIDGE FOUNDATION AND DECK PED BRIDGE ROOF PLANS AND DETAILS PEDESTRIAN BRIDGE DETAILS PEDESTRIAN BRIDGE DETAILS PARKING OFFICE PLANS	A472 A473 A474 A501 A502 A503 A510 A520 A521 A601 A602 A603 A604 A605 A606 PLUMB P001 P101 P101 P102 P103 P104 P105 P420 P430 P440 P701
L4.3 L5.0 STRUC S001 S002 S100 S101 S102 S103 S104 S105 S401 S402 S403 S404 S410 S411 S412 S413 S420 S421 S422 S423 S424 S423 S424 S430 S431 S432 S433 S440 S441	IRRIGATION PLAN 3 IRRIGATION DETAILS TURAL GENERAL NOTES POUR SEQUENCE FOUNDATION PLAN GROUND LEVEL STRUCTURAL PLAN SECOND LEVEL STRUCTURAL PLAN SECOND LEVEL STRUCTURAL PLAN FOURTH LEVEL STRUCTURAL PLAN FOURTH LEVEL STRUCTURAL PLAN FOURTH LEVEL STRUCTURAL PLAN STAIR/ELEVATOR #1 ENLARGED PLANS STAIR/ELEVATOR #1 ENLARGED PLANS STAIR #2 ENLARGED PLANS STAIR AND ELEVATOR DETAILS STAIR AND ELEVATOR DETAILS PED BRIDGE FOUNDATION AND DECK PED BRIDGE FOUNDATION AND DECK PED BRIDGE ROOF PLANS AND DETAILS PARKING OFFICE PLANS PARKING OFFICE DETAILS PARKING OFFICE DETAILS PARKING OFFICE MANS PARKING OFFICE DETAILS PARKING OFFICE MANS PARKING MANS PARKING OFFICE MANS PARKING MANS PARKIN	A472 A473 A474 A501 A502 A503 A510 A520 A521 A601 A602 A603 A604 A605 A606 PLUMB P001 P101 P101 P102 P103 P104 P103 P104 P105 P420 P430 P440 P701 P801 P901
L4.3 L5.0 STRUC S001 S002 S100 S101 S102 S103 S104 S105 S401 S402 S403 S404 S410 S411 S412 S413 S420 S421 S422 S423 S424 S423 S424 S423 S424 S430 S431 S432 S433 S440 S431 S432 S433 S440 S441	IRRIGATION PLAN 3 IRRIGATION DETAILS TURAL GENERAL NOTES POUR SEQUENCE FOUNDATION PLAN GROUND LEVEL STRUCTURAL PLAN SECOND LEVEL STRUCTURAL PLAN SECOND LEVEL STRUCTURAL PLAN FOURTH LEVEL STRUCTURAL PLAN FOURTH LEVEL STRUCTURAL PLAN FOURTH LEVEL STRUCTURAL PLAN STAIR/ELEVATOR #1 ENLARGED PLANS STAIR/ELEVATOR #1 ENLARGED PLANS STAIR #2 ENLARGED PLANS STAIR AND ELEVATOR DETAILS STAIR AND ELEVATOR DETAILS STAIR AND ELEVATOR DETAILS STAIR AND ELEVATOR DETAILS STAIR AND ELEVATOR DETAILS PED BRIDGE FOUNDATION AND DECK PED BRIDGE ROOF PLANS AND DETAILS PEDESTRIAN BRIDGE DETAILS PARKING OFFICE PLANS PARKING OFFICE (ALTERNATE ROOF DESIGN) TOLL PLAZA GRADE AND FOUNDATION PLAN	A472 A473 A474 A501 A502 A503 A510 A520 A521 A601 A602 A603 A604 A605 A606 PLUMB P001 P101 P102 P103 P104 P102 P103 P104 P105 P420 P430 P440 P701 P801
L4.3 L5.0 STRUC S001 S002 S100 S101 S102 S103 S104 S105 S401 S402 S403 S404 S410 S411 S412 S413 S420 S421 S422 S423 S424 S423 S424 S420 S421 S422 S423 S424 S430 S421 S422 S433 S440 S431 S432 S433 S440 S441 S450	IRRIGATION PLAN 3 IRRIGATION DETAILS TURAL GENERAL NOTES POUR SEQUENCE FOUNDATION PLAN GROUND LEVEL STRUCTURAL PLAN SECOND LEVEL STRUCTURAL PLAN SECOND LEVEL STRUCTURAL PLAN FOURTH LEVEL STRUCTURAL PLAN FOURTH LEVEL STRUCTURAL PLAN FOURTH LEVEL STRUCTURAL PLAN STAIR/ELEVATOR #1 ENLARGED PLANS STAIR/ELEVATOR #1 ENLARGED PLANS STAIR #2 ENLARGED PLANS STAIR AND ELEVATOR DETAILS STAIR AND ELEVATOR DETAILS PED BRIDGE FOUNDATION AND DECK PED BRIDGE FOUNDATION AND DECK PED BRIDGE ROOF PLANS AND DETAILS PARKING OFFICE PLANS PARKING OFFICE DETAILS PARKING OFFICE DETAILS PARKING OFFICE MANS PARKING OFFICE DETAILS PARKING OFFICE MANS PARKING MANS PARKING OFFICE MANS PARKING MANS PARKIN	A472 A473 A474 A501 A502 A503 A510 A520 A521 A601 A602 A603 A604 A605 A606 PLUMB P001 P101 P102 P103 P104 P103 P104 P105 P420 P430 P440 P701 P801 P901 HVAC M001 M002
L4.3 L5.0 STRUC S001 S002 S100 S101 S102 S103 S104 S105 S401 S402 S403 S404 S410 S411 S412 S413 S420 S421 S422 S423 S424 S423 S424 S423 S424 S430 S431 S432 S433 S440 S431 S432 S433 S440 S441	IRRIGATION PLAN 3 IRRIGATION DETAILS TURAL GENERAL NOTES POUR SEQUENCE FOUNDATION PLAN GROUND LEVEL STRUCTURAL PLAN SECOND LEVEL STRUCTURAL PLAN FOURTH LEVEL STRUCTURAL PLAN FOURTH LEVEL STRUCTURAL PLAN FOURTH LEVEL STRUCTURAL PLAN FIFTH LEVEL STRUCTURAL PLAN STAIR/ELEVATOR #1 ENLARGED PLANS STAIR/ELEVATOR #1 ENLARGED PLANS STAIR/ELEVATOR #1 ENLARGED PLANS STAIR/ELEVATOR #1 ENLARGED PLANS STAIR/ELEVATOR #1 ENLARGED PLANS STAIR #2 ENLARGED PLANS STAIR AND ELEVATOR DETAILS STAIR AND ELEVATOR DETAILS PED BRIDGE FOUNDATION AND DECK PED BRIDGE FOUNDATION AND DECK PED BRIDGE ROOF PLANS AND DETAILS PARKING OFFICE PLANS PARKING OFFICE PLANS PARKING OFFICE MANS TOLL PLAZA GRADE AND FOUNDATION PLAN TOLL PLAZA ROOF FRAMING PLAN	A472 A473 A474 A501 A502 A503 A510 A520 A521 A601 A602 A603 A604 A605 A606 PLUMB P001 P101 P101 P102 P103 P104 P103 P104 P105 P420 P430 P440 P701 P801 P901 HVAC M001 M002 M003
L4.3 L5.0 STRUC S001 S002 S100 S101 S102 S103 S104 S105 S401 S402 S403 S404 S410 S411 S412 S413 S420 S411 S422 S423 S424 S420 S421 S422 S423 S424 S430 S421 S422 S423 S424 S430 S431 S432 S433 S440 S451 S452	IRRIGATION PLAN 3 IRRIGATION DETAILS TURAL GENERAL NOTES POUR SEQUENCE FOUNDATION PLAN GROUND LEVEL STRUCTURAL PLAN SECOND LEVEL STRUCTURAL PLAN SECOND LEVEL STRUCTURAL PLAN FOURTH LEVEL STRUCTURAL PLAN FOURTH LEVEL STRUCTURAL PLAN FIFTH LEVEL STRUCTURAL PLAN STAIR/ELEVATOR #1 ENLARGED PLANS STAIR/ELEVATOR #1 ENLARGED PLANS STAIR/ELEVATOR #1 ENLARGED PLANS STAIR/ELEVATOR #1 ENLARGED PLANS STAIR #2 ENLARGED PLANS STAIR AND ELEVATOR DETAILS STAIR AND ELEVATOR DETAILS PED BRIDGE FOUNDATION AND DECK PED BRIDGE ROOF PLANS AND DETAILS PARKING OFFICE PLANS PARKING OFFICE PLANS PARKING OFFICE MAND FOUNDATION PLAN TOLL PLAZA GRADE AND FOUNDATION PLAN	A472 A473 A474 A501 A502 A503 A510 A520 A521 A601 A602 A603 A604 A605 A606 PLUMB P001 P101 P101 P102 P103 P104 P103 P104 P105 P420 P430 P440 P701 P801 P301 HVAC M001 M002 M003 M101
L4.3 L5.0 STRUC S001 S002 S100 S101 S102 S103 S104 S105 S401 S402 S403 S404 S410 S411 S412 S403 S404 S410 S411 S412 S413 S420 S421 S422 S423 S424 S423 S424 S423 S424 S433 S420 S421 S422 S433 S440 S451 S452 S460 S461 S462	IRRIGATION PLAN 3 IRRIGATION DETAILS TURAL GENERAL NOTES POUR SEQUENCE FOUNDATION PLAN GROUND LEVEL STRUCTURAL PLAN SECOND LEVEL STRUCTURAL PLAN SECOND LEVEL STRUCTURAL PLAN FOURTH LEVEL STRUCTURAL PLAN FOURTH LEVEL STRUCTURAL PLAN STAIR/ELEVATOR #1 ENLARGED PLANS STAIR/ELEVATOR #1 ENLARGED PLANS STAIR/ELEVATOR #1 ENLARGED PLANS STAIR/ELEVATOR #1 ENLARGED PLANS STAIR #2 ENLARGED PLANS STAIR AND ELEVATOR DETAILS STAIR AND ELEVATOR DETAILS STAIR AND ELEVATOR DETAILS STAIR AND ELEVATOR DETAILS STAIR AND ELEVATOR DETAILS PED BRIDGE FOUNDATION AND DECK PED BRIDGE FOUNDATION AND DECK PED BRIDGE ROOF PLANS AND DETAILS PARKING OFFICE PLANS PARKING OFFICE PLANS PARKING OFFICE DETAILS PARKING OFFICE MANS STAIR/ELEVATOR #1 ELEVATIONS STAIR/ELEVATOR #1 ELEVATIONS	A472 A473 A474 A501 A502 A503 A510 A520 A521 A601 A602 A603 A604 A605 A606 PLUMB P001 P101 P102 P103 P104 P105 P420 P430 P440 P701 P801 P801 P801 P901 HVAC M001 M002 M003 M101 M440
L4.3 L5.0 STRUC S001 S002 S100 S101 S102 S103 S104 S105 S401 S402 S403 S404 S410 S411 S412 S413 S420 S411 S422 S423 S424 S423 S424 S423 S424 S423 S424 S423 S424 S433 S424 S433 S424 S450 S451 S452 S460 S461 S462 S465	IRRIGATION PLAN 3 IRRIGATION DETAILS TURAL GENERAL NOTES POUR SEQUENCE FOUNDATION PLAN GROUND LEVEL STRUCTURAL PLAN SECOND LEVEL STRUCTURAL PLAN SECOND LEVEL STRUCTURAL PLAN FOURTH LEVEL STRUCTURAL PLAN FOURTH LEVEL STRUCTURAL PLAN STAIR/ELEVATOR #1 ENLARGED PLANS STAIR/ELEVATOR #1 ENLARGED PLANS STAIR/ELEVATOR #1 ENLARGED PLANS STAIR/ELEVATOR #1 ENLARGED PLANS STAIR #2 ENLARGED PLANS STAIR AND ELEVATOR DETAILS STAIR AND ELEVATOR DETAILS STAIR AND ELEVATOR DETAILS STAIR AND ELEVATOR DETAILS STAIR AND ELEVATOR DETAILS PED BRIDGE FOUNDATION AND DECK PED BRIDGE FOUNDATION AND DECK PED BRIDGE FOUNDATION AND DECK PED BRIDGE FOUNDATION AND DECK PED STRIAN BRIDGE DETAILS PARKING OFFICE PLANS PARKING OFFICE PLANS PARKING OFFICE PLANS STAIR, AND ELEVATOR DETAILS STAIR OFFICE PLANS PARKING OFFICE PLANS PARKING OFFICE PLANS PARKING OFFICE PLANS PARKING OFFICE MANS STAIR / ELEVATOR #1 ELEVATIONS STAIR #2 ELEVATIONS	A472 A473 A474 A501 A502 A503 A510 A520 A521 A601 A602 A603 A604 A605 A606 PLUMB P001 P101 P101 P102 P103 P104 P103 P104 P105 P420 P430 P440 P701 P801 P301 HVAC M001 M002 M003 M101
L4.3 L5.0 STRUC S001 S002 S100 S101 S102 S103 S104 S105 S401 S402 S403 S404 S410 S411 S412 S403 S404 S411 S412 S413 S420 S421 S422 S423 S424 S420 S421 S422 S423 S424 S430 S421 S422 S423 S424 S430 S431 S422 S433 S440 S451 S452 S460 S465 S466	IRRIGATION PLAN 3 IRRIGATION DETAILS TURAL GENERAL NOTES POUR SEQUENCE FOUNDATION PLAN GROUND LEVEL STRUCTURAL PLAN SECOND LEVEL STRUCTURAL PLAN SECOND LEVEL STRUCTURAL PLAN FOURTH LEVEL STRUCTURAL PLAN FOURTH LEVEL STRUCTURAL PLAN FOURTH LEVEL STRUCTURAL PLAN STAIR/ELEVATOR #1 ENLARGED PLANS STAIR/ELEVATOR #1 ENLARGED PLANS STAIR/ELEVATOR #1 ENLARGED PLANS STAIR/ELEVATOR #1 ENLARGED PLANS STAIR/ELEVATOR #1 ENLARGED PLANS STAIR #2 ENLARGED PLANS STAIR #2 ENLARGED PLANS STAIR #2 ENLARGED PLANS STAIR #2 ENLARGED PLANS STAIR AND ELEVATOR DETAILS STAIR AND ELEVATOR DETAILS PED BRIDGE FOUNDATION AND DECK PED BRIDGE FOUNDATION AND DECK PED BRIDGE ROOF PLANS AND DETAILS PARKING OFFICE PLANS PARKING OFFICE PLANS PARKING OFFICE DETAILS STAIR, OFFICE PLANS PARKING OFFICE PLANS PARKING OFFICE PLANS PARKING OFFICE PLANS PARKING OFFICE DETAILS PARKING OFFICE PLANS PARKING PLAZA CONF FRAMING PLAN TOLL PLAZA CONF FRAMING PLAN TOLL PLAZA PLAYOR #1 ELEVATIONS STAIR / ELEVATOR #1 ELEVATIONS STAIR / ELEVATOR #1 ELEVATIONS STAIR / ELEVATOR #1 ELEVATIONS STAIR #2 ELEVATIONS	A472 A473 A474 A501 A502 A503 A510 A520 A521 A601 A602 A603 A604 A605 A606 PLUMB P001 P101 P102 P103 P104 P103 P104 P105 P420 P430 P440 P701 P420 P430 P440 P701 P801 P901 HVAC M001 M002 M003 M101 M440 M701
L4.3 L5.0 STRUC S001 S002 S100 S101 S102 S103 S104 S105 S401 S402 S403 S404 S410 S411 S422 S403 S404 S410 S411 S422 S423 S424 S423 S424 S423 S424 S423 S424 S423 S424 S423 S424 S423 S424 S425 S450 S451 S452 S460 S461 S465 S501	IRRIGATION PLAN 3 IRRIGATION DETAILS TURAL GENERAL NOTES POUR SEQUENCE FOUNDATION PLAN GROUND LEVEL STRUCTURAL PLAN SECOND LEVEL STRUCTURAL PLAN SECOND LEVEL STRUCTURAL PLAN FOURTH LEVEL STRUCTURAL PLAN FOURTH LEVEL STRUCTURAL PLAN FIFTH LEVEL STRUCTURAL PLAN STAIR/ELEVATOR #1 ENLARGED PLANS STAIR/ELEVATOR #1 ENLARGED PLANS STAIR/ELEVATOR #1 ENLARGED PLANS STAIR/ELEVATOR #1 ENLARGED PLANS STAIR/ELEVATOR #1 ENLARGED PLANS STAIR #2 ENLARGED PLANS STAIR #2 ENLARGED PLANS STAIR #2 ENLARGED PLANS STAIR #2 ENLARGED PLANS STAIR AND ELEVATOR DETAILS STAIR AND ELEVATOR DETAILS PED BRIDGE FOUNDATION AND DECK PED BRIDGE FOUNDATION AND PEDAN TOLL PLAZA GRADE AND FOUNDATION STAIR * ELEVATOR # 1 ELEVATIONS STAIR * 2 ELEVATIONS STAI	A472 A473 A474 A501 A502 A503 A510 A520 A521 A601 A602 A603 A604 A605 A606 PLUMB P001 P101 P102 P103 P104 P103 P104 P105 P420 P430 P440 P701 P420 P430 P440 P701 P801 P901 HVAC M001 M002 M003 M101 M440 M701
L4.3 L5.0 STRUC S001 S002 S100 S101 S102 S103 S104 S105 S401 S402 S403 S404 S410 S411 S412 S403 S404 S411 S412 S413 S420 S421 S422 S423 S424 S420 S421 S422 S423 S424 S430 S421 S422 S423 S424 S430 S431 S422 S433 S440 S451 S452 S460 S465 S466	IRRIGATION PLAN 3 IRRIGATION DETAILS TURAL GENERAL NOTES POUR SEQUENCE FOUNDATION PLAN GROUND LEVEL STRUCTURAL PLAN SECOND LEVEL STRUCTURAL PLAN SECOND LEVEL STRUCTURAL PLAN FOURTH LEVEL STRUCTURAL PLAN FOURTH LEVEL STRUCTURAL PLAN FOURTH LEVEL STRUCTURAL PLAN STAIR/ELEVATOR #1 ENLARGED PLANS STAIR/ELEVATOR #1 ENLARGED PLANS STAIR/ELEVATOR #1 ENLARGED PLANS STAIR/ELEVATOR #1 ENLARGED PLANS STAIR/ELEVATOR #1 ENLARGED PLANS STAIR #2 ENLARGED PLANS STAIR #2 ENLARGED PLANS STAIR #2 ENLARGED PLANS STAIR #2 ENLARGED PLANS STAIR AND ELEVATOR DETAILS STAIR AND ELEVATOR DETAILS PED BRIDGE FOUNDATION AND DECK PED BRIDGE FOUNDATION AND DECK PED BRIDGE ROOF PLANS AND DETAILS PARKING OFFICE PLANS PARKING OFFICE PLANS PARKING OFFICE DETAILS STAIR, OFFICE PLANS PARKING OFFICE PLANS PARKING OFFICE PLANS PARKING OFFICE PLANS PARKING OFFICE DETAILS PARKING OFFICE PLANS PARKING PLAZA CONF FRAMING PLAN TOLL PLAZA CONF FRAMING PLAN TOLL PLAZA PLAYOR #1 ELEVATIONS STAIR / ELEVATOR #1 ELEVATIONS STAIR / ELEVATOR #1 ELEVATIONS STAIR / ELEVATOR #1 ELEVATIONS STAIR #2 ELEVATIONS	A472 A473 A474 A501 A502 A503 A510 A520 A521 A601 A602 A603 A604 A605 A606 PLUMB P001 P101 P102 P103 P104 P103 P104 P105 P420 P430 P440 P701 P420 P430 P440 P701 P420 P430 P440 P701 P40 P701 P40 P103 P104 P105 P420 P430 P440 P701 P801 P901 HVAC M001 M002 M003 M101 M440 M701 M801 ELECTF E000
L4.3 L5.0 STRUC S001 S002 S100 S101 S102 S103 S104 S105 S401 S402 S403 S404 S410 S411 S422 S403 S404 S410 S411 S422 S423 S424 S423 S424 S423 S424 S423 S424 S423 S424 S423 S424 S423 S424 S423 S424 S433 S440 S451 S452 S460 S461 S465 S466 S501 S510	IRRIGATION PLAN 3 IRRIGATION DETAILS TURAL GENERAL NOTES POUR SEQUENCE FOUNDATION PLAN GROUND LEVEL STRUCTURAL PLAN SECOND LEVEL STRUCTURAL PLAN SECOND LEVEL STRUCTURAL PLAN FOURTH LEVEL STRUCTURAL PLAN FOURTH LEVEL STRUCTURAL PLAN FOURTH LEVEL STRUCTURAL PLAN STAIR/ELEVATOR #1 ENLARGED PLANS STAIR/ELEVATOR #1 ENLARGED PLANS STAIR #2 ENLARGED PLANS STAIR #2 ENLARGED PLANS STAIR AND ELEVATOR DETAILS STAIR AND FICE PLANS AND BRIDGE FOUNDATION AND DECK PED BRIDGE FOUNDATION AND DECK PED BRIDGE ROOF PLANS AND DETAILS PEDESTRIAN BRIDGE DETAILS PARKING OFFICE PLANS PARKING OFFICE PLANS PARKING OFFICE PLANS PARKING OFFICE PLANS PARKING OFFICE PLANS STAIR/ ELEVATOR #1 ELEVATIONS STAIR/ ELEVATOR #1 ELEVATIONS STAIR #2 ELEVATIONS STAIR	A472 A473 A474 A501 A502 A503 A510 A520 A521 A601 A602 A603 A604 A605 A606 PLUMB P001 P101 P101 P102 P103 P104 P103 P104 P105 P420 P430 P440 P701 P420 P430 P440 P701 P420 P430 P440 P701 P401 P105 P420 P430 P440 P701 P801 P001 P401 P105 P420 P430 P440 P701 P801 P001 P105 P420 P430 P440 P701 P801 P301 P400 P701 P801 P301 P501 P400 P701 P501 P501 P501 P501 P501 P501 P501 P5
L4.3 L5.0 STRUC S001 S002 S100 S101 S102 S103 S104 S105 S401 S402 S403 S404 S410 S411 S422 S403 S404 S410 S411 S422 S423 S424 S423 S424 S423 S424 S423 S424 S423 S424 S423 S424 S423 S424 S433 S440 S431 S432 S433 S440 S431 S432 S450 S451 S452 S460 S461 S465 S466 S501 S511 S512 S535	IRRIGATION PLAN 3 IRRIGATION DETAILS TURAL GENERAL NOTES POUR SEQUENCE FOUNDATION PLAN GROUND LEVEL STRUCTURAL PLAN SECOND LEVEL STRUCTURAL PLAN SECOND LEVEL STRUCTURAL PLAN FOURTH LEVEL STRUCTURAL PLAN FOURTH LEVEL STRUCTURAL PLAN FOURTH LEVEL STRUCTURAL PLAN STAIR/ELEVATOR #1 ENLARGED PLANS STAIR/ELEVATOR #1 ENLARGED PLANS STAIR #2 ENLARGED PLANS STAIR #2 ENLARGED PLANS STAIR #2 ENLARGED PLANS STAIR #2 ENLARGED PLANS STAIR AND ELEVATOR DETAILS STAIR AND ELEVATOR DETAILS PED BRIDGE FOUNDATION AND DECK PED BRIDGE FOUNDATION AND DECK PED BRIDGE FOLNNS PARKING OFFICE PLANS PARKING OFFICE DETAILS PARKING OFFICE MANS PARKING OFFICE (ALTERNATE ROOF DESIGN) TOLL PLAZA GRADE AND FOUNDATION PLAN TOLL PLAZA GRADE AND FOUNDATION PLAN TOLL PLAZA ROOF FRAMING PLAN TOLL PLAZA GRADE AND FOUNDATION PLAN TOLL PLAZA GRADE AND FOUNDATION STAIR #2 ELEVATOR #1 ELEVATIONS STAIR/ ELEVATOR #1 ELEVATIONS STAIR/ ELEVATOR #1 ELEVATIONS STAIR/ ELEVATOR #1 ELEVATIONS STAIR/ ELEVATOR #1 ELEVATIONS STAIR #2 ELEVATIONS STAIR	A472 A473 A474 A501 A502 A503 A510 A520 A521 A601 A602 A603 A604 A605 A606 PLUMB P001 P101 P101 P102 P103 P104 P103 P104 P105 P420 P430 P440 P701 P420 P430 P440 P701 P420 P430 P440 P701 P420 P430 P440 P701 P40 P701 P301 B01 P001 P104 P105 P420 P430 P440 P701 P301 P400 P701 P301 P301 P301 P301 P301 P301 P301 P3
L4.3 L5.0 STRUC S001 S002 S100 S101 S102 S103 S104 S105 S401 S402 S403 S404 S410 S411 S422 S403 S404 S410 S411 S422 S423 S424 S423 S424 S420 S421 S422 S423 S424 S423 S424 S433 S420 S421 S422 S423 S424 S425 S450 S451 S452 S460 S461 S462 S465 S466 S501 S510 S511 S512 S555	IRRIGATION PLAN 3 IRRIGATION DETAILS TURAL GENERAL NOTES POUR SEQUENCE FOUNDATION PLAN GROUND LEVEL STRUCTURAL PLAN GROUND LEVEL STRUCTURAL PLAN FOURTH LEVEL STRUCTURAL PLAN FOURTH LEVEL STRUCTURAL PLAN FOURTH LEVEL STRUCTURAL PLAN FOURTH LEVEL STRUCTURAL PLAN STAIR/ELEVATOR #1 ENLARGED PLANS STAIR/ELEVATOR #1 ENLARGED PLANS STAIR #2 ENLARGED PLANS STAIR #2 ENLARGED PLANS STAIR #2 ENLARGED PLANS STAIR AND ELEVATOR DETAILS STAIR AND ELEVATOR DETAILS PED BRIDGE FOUNDATION AND DECK PED BRIDGE FOUNDATION AND DECK PED BRIDGE ROOF PLANS AND DETAILS PEDESTRIAN BRIDGE DETAILS PARKING OFFICE PLANS PARKING OFFICE PLANS PARKING OFFICE PLANS PARKING OFFICE PLANS PARKING OFFICE PLANS PARKING OFFICE PLANS STAIR/ ELEVATOR #1 ELEVATIONS STAIR/ ELEVATOR #1 ELEVATIONS STAIR #2	A472 A473 A474 A501 A502 A503 A510 A520 A521 A601 A602 A603 A604 A605 A606 PLUMB P001 P101 P101 P102 P103 P104 P105 P420 P430 P440 P701 P420 P430 P440 P701 P301 HVAC M001 N002 M003 M101 M440 M701 M002 M003 M101 M440 P501 P301 HVAC M001 M002 M003 M101 M400 P501 P301 P301 P301 P301 P301 P301 P301 P3
L4.3 L5.0 STRUC S001 S002 S100 S101 S102 S103 S104 S105 S401 S402 S403 S404 S410 S411 S422 S403 S404 S410 S411 S422 S423 S424 S423 S424 S423 S424 S423 S424 S423 S424 S423 S424 S423 S424 S433 S440 S431 S432 S433 S440 S431 S432 S450 S451 S452 S460 S461 S465 S466 S501 S511 S512 S535	IRRIGATION PLAN 3 IRRIGATION DETAILS TURAL GENERAL NOTES POUR SEQUENCE FOUNDATION PLAN GROUND LEVEL STRUCTURAL PLAN SECOND LEVEL STRUCTURAL PLAN SECOND LEVEL STRUCTURAL PLAN FOURTH LEVEL STRUCTURAL PLAN FOURTH LEVEL STRUCTURAL PLAN FOURTH LEVEL STRUCTURAL PLAN STAIR/ELEVATOR #1 ENLARGED PLANS STAIR/ELEVATOR #1 ENLARGED PLANS STAIR #2 ENLARGED PLANS STAIR #2 ENLARGED PLANS STAIR #2 ENLARGED PLANS STAIR #2 ENLARGED PLANS STAIR AND ELEVATOR DETAILS STAIR AND ELEVATOR DETAILS PED BRIDGE FOUNDATION AND DECK PED BRIDGE FOUNDATION AND DECK PED BRIDGE FOLNNS PARKING OFFICE PLANS PARKING OFFICE DETAILS PARKING OFFICE MANS PARKING OFFICE (ALTERNATE ROOF DESIGN) TOLL PLAZA GRADE AND FOUNDATION PLAN TOLL PLAZA GRADE AND FOUNDATION PLAN TOLL PLAZA ROOF FRAMING PLAN TOLL PLAZA GRADE AND FOUNDATION PLAN TOLL PLAZA GRADE AND FOUNDATION STAIR #2 ELEVATOR #1 ELEVATIONS STAIR/ ELEVATOR #1 ELEVATIONS STAIR/ ELEVATOR #1 ELEVATIONS STAIR/ ELEVATOR #1 ELEVATIONS STAIR/ ELEVATOR #1 ELEVATIONS STAIR #2 ELEVATIONS STAIR	A472 A473 A474 A501 A502 A503 A510 A520 A521 A601 A602 A603 A604 A605 A606 PLUMB P001 P101 P101 P102 P103 P104 P103 P104 P105 P420 P430 P440 P701 P420 P430 P440 P701 P420 P430 P440 P701 P420 P430 P440 P701 P40 P701 P301 B01 P001 P104 P105 P420 P430 P440 P701 P301 P400 P701 P301 P301 P301 P301 P301 P301 P301 P3

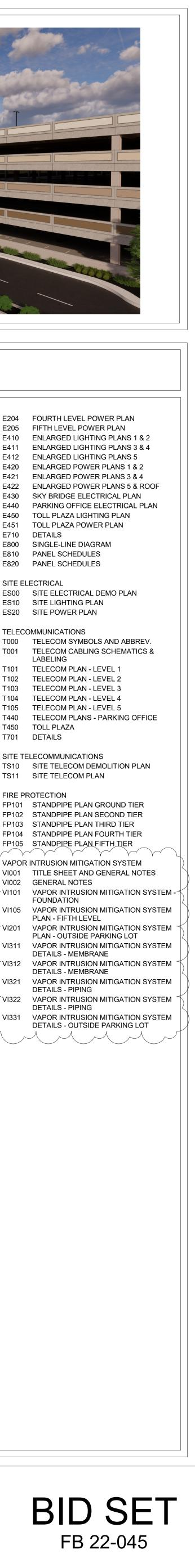
DRAWING INDEX


3D VIEW PARKING EQUIPMENT SITE PLAN GROUND LEVEL GRAPHICS PLAN SECOND LEVEL GRAPHICS PLAN THIRD LEVEL GRAPHICS PLAN FOURTH LEVEL GRAPHICS PLAN FIFTH LEVEL GRAPHICS PLAN PAVEMENT MARKING DETAILS SIGN SCHEDULE AND DETAILS SIGN DETAILS SIGN DETAILS SIGN DETAILS SIGN MOUNTING DETAILS APGS SIGNS AND DETAILS ENLARGED ENTRY PLAN AND DETAILS ENLARGED TOLL PLAZA PLAN TOLL PLAZA SECTION AND DETAILS ENLARGED PARCS PLANS ITECTURAL **GROUND LEVEL PLAN** SECOND LEVEL PLAN THIRD LEVEL PLAN FOURTH LEVEL PLAN FIFTH LEVEL PLAN GARAGE ELEVATIONS GARAGE ELEVATIONS ENLARGED MAIN STAIR PLANS ENLARGED NE STAIR PLANS STAIR ELEVATIONS MAIN STAIR SECTIONS (1) MAIN STAIR SECTIONS (2) NE STAIR SECTIONS (1) NE STAIR SECTIONS (2) BRIDGE PLANS **BRIDGE ROOF PLAN & SECTIONS** OFFICE PLANS **OFFICE SECTION/ ELEVATIONS** OFFICE DETAILS TOLL PLAZA PLANS TOLL PLAZA ELEVATION/ SECTIONS FLOOR FINISH PLAN - MAIN STAIRS FLOOR FINISH PLAN - NE STAIR FINISH PLAN / ELEVATIONS - OFFICES **INTERIOR FINISH - MAIN STAIR NORTH &** EAST INTERIOR FINISH - MAIN STAIR SOUTH & WEST **INTERIOR FINISH - NE STAIR NORTH & EAST** INTERIOR FINISH - NE STAIR SOUTH & WEST INTERIOR FINISH - PARKING DETAILS DETAILS INTERIOR DETAILS SIGNAGE DETAILS DOOR & WINDOW DETAILS DOOR & WINDOW DETAILS WINDOW TYPES DOOR SCHEDULE INTERIOR FINISH SCHEDULES EXISTING WEST GARAGE ELEVATIONS EXISTING CENTER GARAGE ELEVATION VAPOR PIPING BING PLUMBING COVER SHEET GROUND LEVEL PLUMBING PLAN SECOND LEVEL PLUMBING PLAN THIRD LEVEL PLUMBING PLAN FOURTH LEVEL PLUMBING PLAN FIFTH LEVEL PLUMBING PLAN PEDESTRIAN BRIDGE-TOLL PLAZA PLUMBING PLANS PEDESTRIAN BRIDGE-TOLL PLAZA ROOF PLANS PARKING OFFICE PLUMBING PLANS PLUMBING DETAILS PLUMBING SCHEDULES PLUMBING ISOMETRIC PLANS HVAC COVER SHEET ENERGY COMPLIANCE OFFICE ENERGY COMPLIANCE PARKING GARAGE PARKING GARAGE HVAC PLAN OFFICE HVAC PLAN HVAC DETAILS HVAC SCHEDULES RICAL ELECTRICAL SYMBOLS & ABBREV LIGHTING FIXTURE SCHEDULES LIGHTING CONTROL SCHEDULES GARAGE ENERGY COMPLIANCE FORMS OFFICE ENERGY COMPLIANCE FORM SITE ENERGY COMPLIANCE FORMS E101 GROUND LEVEL - LIGHTING PLAN E102 SECOND LEVEL LIGHTING PLAN E103 THIRD LEVEL LIGHTING PLAN E104 FOURTH LEVEL LIGHTING PLAN E105 FIFTH LEVEL LIGHTING PLAN E201 GROUND LEVEL POWER PLAN E202 SECOND LEVEL POWER PLAN E203 THIRD LEVEL POWER PLAN

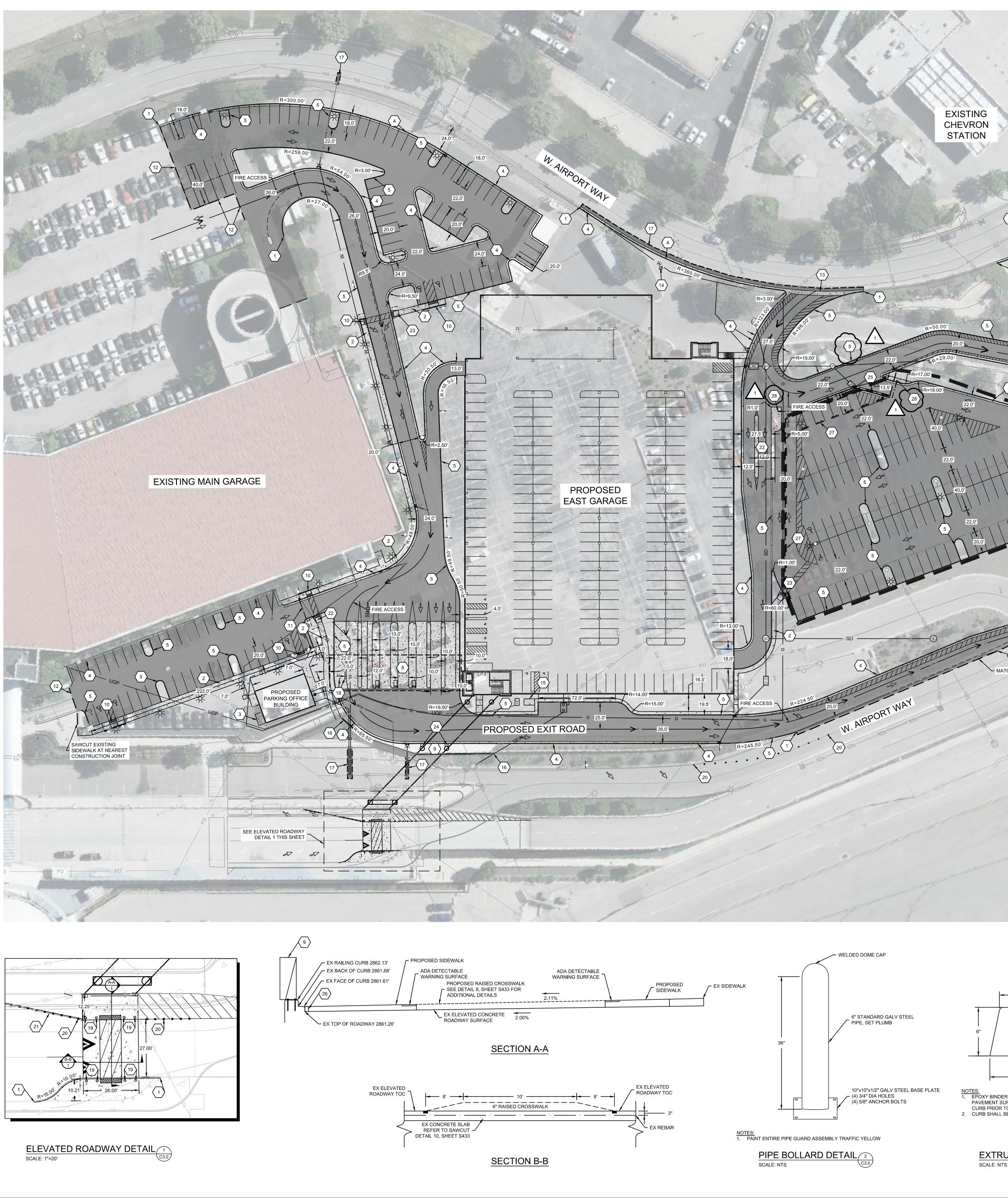
410	ENLARGED LIGHTING PLANS 1 & 2
411	ENLARGED LIGHTING PLANS 3 & 4
412	ENLARGED LIGHTING PLANS 5
420	ENLARGED POWER PLANS 1 & 2
421	ENLARGED POWER PLANS 3 & 4
422	ENLARGED POWER PLANS 5 & ROC
430	SKY BRIDGE ELECTRICAL PLAN
440	PARKING OFFICE ELECTRICAL PLAN
450	TOLL PLAZA LIGHTING PLAN
451	TOLL PLAZA POWER PLAN
710	DETAILS
800	SINGLE-LINE DIAGRAM
810	PANEL SCHEDULES
820	PANEL SCHEDULES
ITE ELE	ECTRICAL
S00	SITE ELECTRICAL DEMO PLAN
S10	SITE LIGHTING PLAN
S20	SITE POWER PLAN
000	TELECOM SYMBOLS AND ABBREV.
001	TELECOM CABLING SCHEMATICS & LABELING
101	
101	TELECOM PLAN - LEVEL 1
102	TELECOM PLAN - LEVEL 2
103	TELECOM PLAN - LEVEL 3
104	TELECOM PLAN - LEVEL 4
105	TELECOM PLAN - LEVEL 5
440	TELECOM PLANS - PARKING OFFICE
450 701	TOLL PLAZA DETAILS
101	DETAILS
	_ECOMMUNICATIONS
	SITE TELECOM DEMOLITION PLAN
S11	SITE TELECOM PLAN
RE PR	OTECTION
P101	STANDPIPE PLAN GROUND TIER
P102	STANDPIPE PLAN SECOND TIER
P103	STANDPIPE PLAN THIRD TIER
P104	STANDPIPE PLAN FOURTH TIER
P105	STANDPIPE PLAN FIFTH TIER
	NTRUSION MITIGATION SYSTEM
1001	TITLE SHEET AND GENERAL NOTES
1002	GENERAL NOTES
101	VAPOR INTRUSION MITIGATION SYS
105	VAPOR INTRUSION MITIGATION SYS
1105	PLAN - FIFTH LEVEL
201	VAPOR INTRUSION MITIGATION SYS
	PLAN - OUTSIDE PARKING LOT
1311	VAPOR INTRUSION MITIGATION SYS
	DETAILS - MEMBRANE
1312	VAPOR INTRUSION MITIGATION SYS DETAILS - MEMBRANE
321	VAPOR INTRUSION MITIGATION SYS
	DETAILS - PIPING
322	VAPOR INTRUSION MITIGATION SYS
	DETAILS - PIPING
1331	VAPOR INTRUSION MITIGATION SYS
	DETAILS - OUTSIDE PARKING LOT λ
\nearrow	

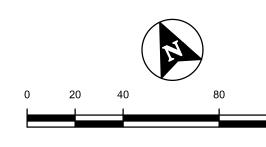
BID SET FB 22-045

410,169 SF/ 200 = 2,051 1.545 SF/ 150 = 11









	EXISTING SURFACE PARKING SPACES = 616 PROPOSED SURFACE PARKING SPACES = 223 PROPOSED PARKING GARAGE SPACES = 1,14
	 ALL PAVEMENT MARKINGS SHALL BE INSTALLED PER MUTCD. SEE SHE C7.0 FOR PROPOSED SIGNAGE AND STRIPING PLAN. CONTRACTOR TO REFER TO THE GEOTECHNICAL REPORT FOR THIS SI WHICH SHALL BE CONSIDERED PART OF THE PROJECT DOCUMENTS. REFER TO MECHANICAL PLANS FOR CONTINUATION OF UTILITIES INTO BUILDING. TRANSITION OF CURVES TO OTHER CURVES TO TANGENTS SHALL BE SMOOTH AND CONTINUOUS. CONTRACTOR SHALL REPAIR OR REPLACE ANY DAMAGED OR DETERIORATED SIDEWALK, CURB, OR GUTTER WITHIN THE PROJECT WORK AREA OR PROJECT FRONTAGE. RETAIN AND PROTECT ALL EXISTING UTILITIES UNLESS OTHERWISE NOTED IN THIS PLAN SET. ALL PROPOSED ISLAND CURBS HAVE 4' RADIUS AT BACK OF CURB, UNLESS OTHERWISE NOTED.
6 0 0 0 0 0 0 0 0 0 0 0 0 0	LEGEND PROPOSED ASPHALT PAVEMENT Image: I
PIRE ACCESS R=50 4 5 R=42.00' 1	 6" VERTICAL CURB WITH GUTTER PER ISPWC SD-701. 6" VERTICAL CURB PER ISPWC SD-701A. 6 OVERHEAD SIGN, SEE STRUCTURAL SHEETS. 7 EXISTING CHEVRON SIGN, RETAIN AND PROTECT. 8 PROPOSED TICKET PLAZA. SEE ARCH. SHEETS. 9 PROPOSED SKY BRIDGE. SEE ARCH. SHEETS. 10 ADA PEDESTRIAN RAMP TYPE G1 PER ISPWC SD-712E V FLARES AND TRUNCATED DOMES PER ISPWC SD712G. 11 PROPOSED AUTOMATIC LIFT GATE. SEE STRUCTURAL SHEETS. SAWCUT EXISTING ASPHALT PERPENDICULAR AND PARALLEL A MINIMUM OF 1 FOOT TO PROVIDE SMOOTH TRANSITION TO NEW ASPHALT PER ISPWC SD-306. ALL CONCRETE SAW CUTS TO BE ON EXISTING EXPANSION
DEDUCTIVE BIDDING ALTERNATE BOUNDARY	JOINTS. 13 VALLEY GUTTER PER ISPWC SD-708. 14 2" LANDSCAPE METER PER ISPWC SD-401 AND SUEZ STANDARDS, COORDINATE WITH SUEZ. 15 10'x6' EXTERIOR GENERATOR PAD, SEE DETAIL 4, SHEE 15 C3.1 AND ELECTRICAL SHEETS FOR ADDITIONAL DETAIL 16 RETAINING WALL. SEE GRADING PLAN SHEET C5.1 FOR 16 FINISH GRADE ELEVATIONS AND STRUCTURAL SHEETS ADDITIONAL DETAILS. 17 ASPHALT UTILITY TRENCH PATCH PER ISPWC SD-306. 18 MAXIFORCE MCSW-SS2-EZ COLLAPSIBLE BOLLARD WIT 18 HYDRANT WRENCH SPACED 5' APART. INSTALL PER MANUFACTURERS INSTRUCTIONS. 19 6" DIA SURFACE MOUNTED STEEL BOLLARD SPACED 5' SEE DETAIL 2 THIS SHEET. 20 GLUE DOWN 36" FLUORESCENT ORANGE BOOMERANG TD5200 TRAFFIC DELINEATOR SPACED 4' ON CENTER. INSTALL PER MANUFACTURERS RECOMMENDATION. 21 EXTRUDED CONCRETE CURB WITH 12" GAP FOR TRAFF
TCH EXISTING PAVEMENT	 21 DELINEATORS, SEE DETAIL 3 THIS SHEET. 22 ENTRY ISLAND WITH PARCS EQUIPMENT AND PORTAL SIGNAGE, SEE STRUCTURAL SHEETS. 23 ADA PEDESTRIAN RAMP TYPE G1 PER ISPWC SD-712A FLARES AND TRUNCATED DOMES PER ISPWC SD712G. 24 DRAINAGE CHANNEL, SEE DETAIL 5 THIS SHEET. 25 6" VERTICAL CURB WITH GUTTER PER ISPWC SD-701 AN 18" CONCRETE ISLAND PER ISPWC SD-709. FILCOTEN PRO-E NW100 TRENCH DRAIN WITH ADA HEELPROOF PERFORATED STAINLESS STEEL GRATING APPROVED EQUAL. INSTALL PER MANUFACTURERS RECOMMENDATION 27 TEMPORARY CONCRETE JERSEY BARRIER TYP. 28 PROPOSED AUTOMATIC LIFT GATE. SEE STRUCTURAL SHEETS. INCLUDE IN DEDUCTIVE BIDDING ALTERNATE.
	NOTES: 1. 3/4-INCH CRUSHED AGGREGATE ROAD BASE SHALL BE TYPE I, PER ISPWC SECTION 802 - CRUSHED AGGREGATES 2. SUBGRADE SHALL BE COMPACTED TO AT LEAST 95 PERCENT OF THE MAXIMUM DRY DENSITY
TURBINE VENTILATOR SEE SHEET Vi322 FOR ADDITIONAL DETAILS PLACARD ON VENT RISER APPROXIMATELY EVERY 5' SEE SHEET Vi322 FOR ADDITIONAL DETAILS PAINT EXPOSED FOUNDATION SAFETY YELLOW 4' GALVANIZED STEEL SCH. 40 4'' GALVANIZED STEEL TEE 15'' ER COMPOUND SHALL BE PLACED ON TOP OF CLEAN UNRACE UNDER THE ENTIRE AREA OF THE PROPOSED TO CONSTRUCTION BE CONSTRUCTED OF MINIMUM 2,000 PSI CONCRETE	SCALE: NTS SCALE: NTS SCALE: NTS SEE DETAIL 3, SHEET C3.1 FOR PAVEMENT SECTION GEOTEXTILE FABRIC SEE SHEET VI331 FOR ADDITIONAL DETAILS 6" 4" SCH. 40 PVC PIPE SEE SHEET VI201 FOR CONTINUATION 4" SCH. 40 PVC

