

**APRIL 5, 2018** 



### **March Runway Closures**

- Mar. 7: 10L/28R, 10:00 a.m. Noon
  Mar. 7: 10R/28L, 1:00 p.m. 4:00 p.m.
  Lighting and signage maintenance, sweeping
- Mar. 21: 10R/28L, 9:00 a.m. 2:00 p.m. Tech Ops maintenance, airfield maintenance
- Mar. 22: 10L/28R, 10:00 a.m. 11:30 a.m. Misc. pavement, lighting and signage maintenance
- Mar. 29: 10R/28L, 9:30 a.m. 11:30 a.m.
  Misc. pavement, lighting and signage maintenance




No scheduled runway closures in April

#### **March Madness**

 8 teams arrived in Boise for March Madness

The majority of them chartered 737 aircraft

 Deplaned at Jackson Jet Center and Western Aircraft



### Frontier Began Service to Denver

 Frontier's inaugural flight was March 27, 2018

- Nonstop service to Denver
- 3 flights weekly
- The inaugural flight was full




### Alaska To Discontinue Lewiston Flight

 Alaska's final flight to Lewiston will be August 25

 Alaska is removing all service from Lewiston

 Boise hasn't lost service since 2013



### **SkyWest Expands Apron**

 SkyWest has completed the expansion of their apron

- 97,000 square feet
- Creating 6 additional parking spots for regional jets



# Idaho Industries Congressional Delegation Breakfast

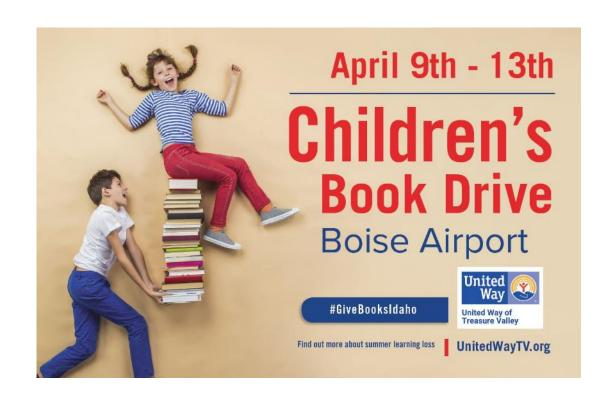
- The Boise Airport co-hosted the event with the Spokane Airport
- Discussed the importance of air travel to the economy of Idaho
- Highlighted federal and national issues important to both airports



### **United Way Book Drive**

April 9-13, 2018

- The airport will have three drop box locations
  - The River Store
  - Airport Admin Office
  - Hallways behind ticket counter
- "Getting books into kids' hands creates lifelong readers"

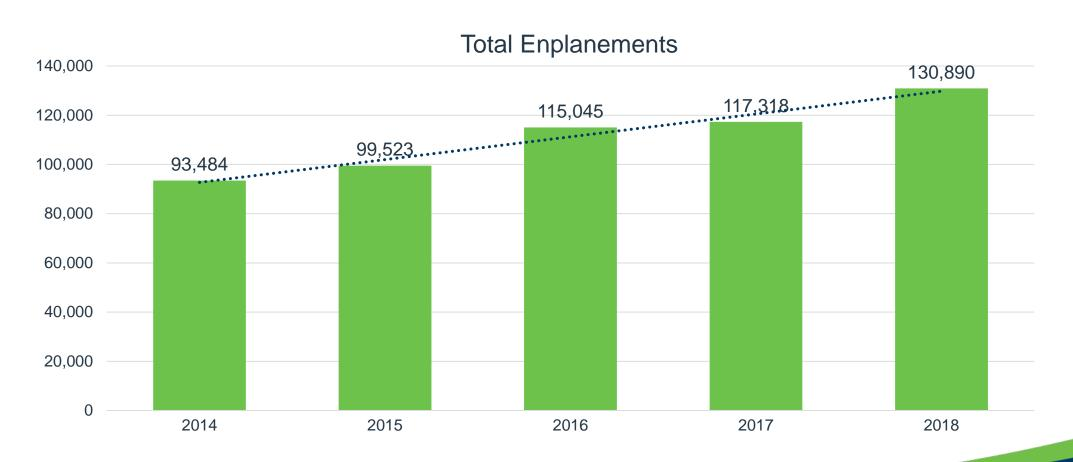


| <b>Top 10 Operating Revenue Description</b> | FY 2018       | FY 2017       | \$ Change   | % Change |
|---|---------------|---------------|-------------|----------|
| Parking Lot                                 | \$ 4,502,562  | \$ 4,227,887  | \$ 274,675  | 6%       |
| Rental Car Concession                       | \$ 1,765,225  | \$ 1,825,387  | \$ (60,162) | -3%      |
| Industrial Land Rent                        | \$ 1,495,202  | \$ 1,427,108  | \$ 68,094   | 5%       |
| Terminal Rent – Airlines                    | \$ 1,451,557  | \$ 1,539,370  | \$ (87,813) | -6%      |
| Signatory Airline Landing Fees              | \$ 1,201,238  | \$ 1,259,196  | \$ (57,958) | -5%      |
| Terminal Concession – Food/Beverage         | \$ 480,334    | \$ 445,896    | \$ 34,438   | 8%       |
| Terminal Concession – Retail                | \$ 419,860    | \$ 367,337    | \$ 52,523   | 14%      |
| Landings/Freight                            | \$ 247,569    | \$ 313,557    | \$ (65,988) | -21%     |
| Terminal Rent – Non airline                 | \$ 229,851    | \$ 204,692    | \$ 25,159   | 12%      |
| Employee Parking                            | \$ 221,245    | \$ 176,190    | \$ 45,055   | 26%      |
| Total Top 10 Operating Revenue              | \$ 12,014,643 | \$ 11,786,620 | \$ 228,023  |          |
| Other Operating Revenue                     | \$ 1,293,585  | \$ 1,153,935  | \$ 139,650  |          |
| Total Operating Revenue                     | \$ 13,308,228 | \$ 12,940,555 | \$ 367,673  | 3%       |

| <b>Top 10 Operating Expenses Description</b> | FY 2018      | FY 2017      | \$ Change    | % Change |
|--|--------------|--------------|--------------|----------|
| Personnel                                    | \$ 3,082,347 | \$ 3,082,691 | \$ (344)     | 0%       |
| Policing Service                             | \$ 1,073,423 | \$ 1,052,538 | \$ 20,885    | 2%       |
| Fire Service                                 | \$ 1,154,571 | \$ 1,055,479 | \$ 99,092    | 9%       |
| Indirect Cost Reimbursement                  | \$ 574,343   | \$ 638,274   | \$ (63,931)  | -10%     |
| Parking Management                           | \$ 554,453   | \$ 634,104   | \$ (79,651)  | -13%     |
| Chemicals                                    | \$ 437,983   | \$ 691,207   | \$ (253,224) | -37%     |
| Power  | \$ 307,832   | \$ 267,467   | \$ 40,365    | 15%      |
| R/M – Structural/Electrical/Plumbing         | \$ 215,263   | \$ 233,178   | \$ (17,915)  | -8%      |
| R/M – Fleet Management                       | \$ 170,022   | \$ 204,450   | \$ (34,428)  | -17%     |
| Minor Equipment                              | \$ 163,028   | \$ 83,854    | \$ 79,174    | 94%      |
| Total Top 10 Operating Expenses              | \$ 7,947,949 | \$ 7,943,242 | \$           |          |
| Other Operating Expense                      | \$ 1,554,237 | \$ 1,427,005 | \$ 127,232   | 9%       |
| Total Operating Expense                      | \$ 9,287,502 | \$ 9,370,247 | \$ (82,745)  | -1%      |

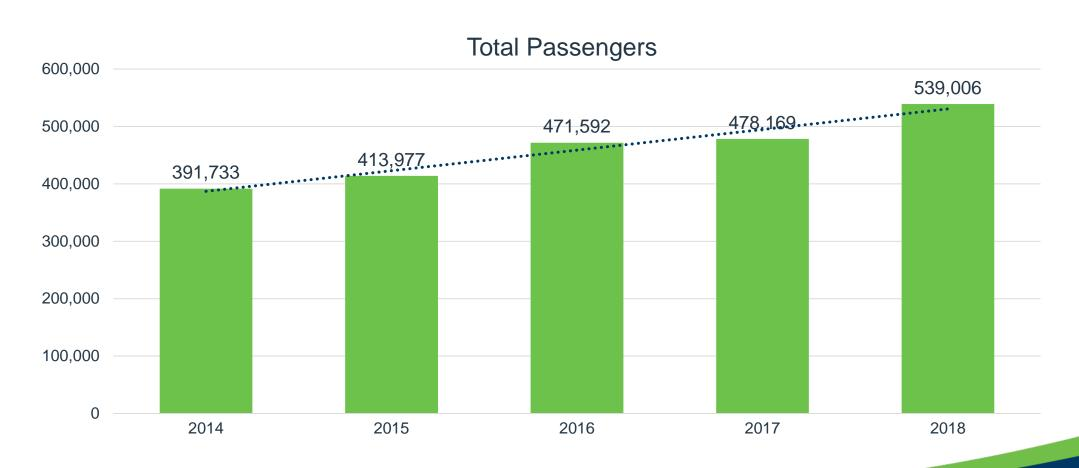
### **February Enplanements**

Up 12% February 2018 over February 2017



### **2018 Total Passengers**

Up 13% over 2017



## **Upcoming Events**

| Date                          | Event  |
|-------------------------------|--|
| April 8, 2018                 | Southwest begins daily nonstop service to San Jose     |
| April 9, 2018                 | Boise Convention and Visitors Bureau ROSE Awards       |
| April 9-13, 2018              | United Way Book Drive                                  |
| May 1, 2018: 2:00 – 3:30 p.m. | Final master plan technical advisory committee meeting |
| May 1, 2018: 5:00 – 7:00 p.m. | Final master plan public open house                    |
| May 3, 2018                   | Next commission meeting                                |
| May 5, 2018                   | American Lung Association Derby Day at Quail Hollow    |
| May 7-11, 2018                | TSA PreCheck Event                                     |