

March Commission Presentation Director's Report

Rebecca Hupp A.A.E. Boise Airport Director

MARCH 7, 2019



Employee Recognition

Jordan Bauer



Greg Myers






Welcome Mark Barnett Boise Police Department Lieutenant

- 22 years with the Boise Police Department
- 33 years in law enforcement
- Held multiple assignments including patrol, community outreach and detective





Welcome Mike Stabenow Air Traffic Control Tower Manager





February Runway Closures

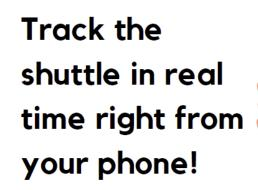
- Feb. 1: 10R/28L, 9:00am 1:00pm Various runway maintenance
- Feb 14: 10L/28R, 9:00am Noon Surface sensor maintenance and various airfield work
- Feb. 15: 10R/28L, 9:00am 1:00pm Survey work, FAA tech ops work and various airfield work





Economy Lot Shuttle Service

- New technology to enhance passenger experience
- Implemented beginning of March
- Signage added at shuttle waiting locations







Scan or search Ride Systems to get the app then choose "Boise Airport"



Alaska Discontinuing SLC Service

- Alaska will discontinue nonstop service between Boise and Salt Lake City in mid-March
- Delta will continue to serve that route





Travel Channel Recognition

- Boise Airport was named second most relaxing airport in the nation
- Travel Channel cited the airport's restaurants, public art and security checkpoint as reasons why it was selected





Top 10 Operating Revenue Description	FY 2019	FY 2018	\$ Change	% Change
Parking Lot	\$ 3,935,797	\$ 3,685,382	\$ 250,415	7%
Rental Car Concession	\$ 1,684,926	\$ 1,422,702	\$ 262,224	18%
Industrial Land Rent	\$ 1,220,997	\$ 1,200,692	\$ 20,305	2%
Signatory Airline Landing Fees	\$ 1,098,646	\$ 977,593	\$ 121,052	12%
Airline Baggage Fees	\$ 563,965	\$ 555,179	\$ 8,785	2%
Terminal Rent – Airlines	\$ 514,555	\$ 502,499	\$ 12,056	2%
Terminal Concession – Food/Beverage	\$ 402,353	\$ 391,931	\$ 10,422	3%
Customer Facility Charge	\$ 378,028	\$ 357,221	\$ 20,807	6%
Terminal Concessions – Retail	\$ 374,219	\$ 340,838	\$ 33,380	10%
Employee Parking Permits	\$ 244,197	\$ 185,827	\$ 58,370	31%
Total Top 10 Operating Revenue	\$ 10,417,681	\$ 9,619,865	\$ 797,816	8%
Other Operating Revenue	\$ 1,126,591	\$ 1,218,450	\$ (91,859)	-8%
Total Operating Revenue	\$ 11,544,272	\$ 10,838,315	\$ 705,957	7%

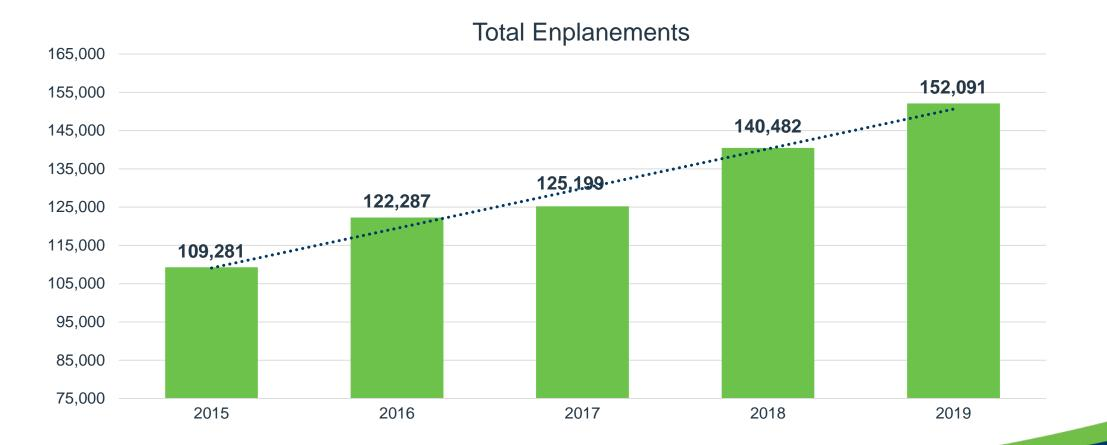


Top 10 Operating Expenses Description	FY 2019	FY 2018	\$ Change	% Change
Personnel	\$ 2,533,786	\$ 2,473,146	\$ 60,640	2%
Fire Service	\$ 923,657	\$ 923,657	\$0	0%
Policing Service	\$ 877,633	\$ 858,738	\$ 18,895	2%
Indirect Cost Reimbursement	\$ 451,331	\$ 440,452	\$ 10,879	2%
Parking Management	\$ 448,740	\$ 430,557	\$ 18,183	4%
R/M – Structural/Electrical/Plumbing	\$ 209,815	\$ 177,357	\$ 32,458	18%
Power	\$ 203,698	\$ 233,673	\$ (29,975)	-13%
R/M – Fleet Management	\$ 169,440	\$ 137,455	\$ 31,985	23%
Credit Car Fees	\$ 109,675	\$ 96,899	\$ 12,776	13%
Minor Equipment	\$ 105,825	\$ 151,450	\$ (45,625)	-30%
Total Top 10 Operating Expenses	\$ 6,033,600	\$ 5,923,384	\$ 110,216	2%
Other Operating Expense	\$ 1,150,777	\$ 1,396,106	\$ (245,329)	-18%
Total Operating Expense	\$ 7,184,377	\$ 7,319,490	\$ (135,113)	-2%



January Enplanements

Up 8% January 2019 over January 2018





2019 Total Passengers

Up 8% over 2018





Upcoming Events

Date	Event
April 4, 2019	Next commission meeting
April 15-16, 2019	Idaho Airport Management Association Conference in Coeur d'Alene
April 16, 2019	Boise Convention & Visitors Bureau ROSE Awards
April 25, 2019	ARFF Station Grand Opening

