The Boise Airport's December Commission Meeting was cancelled. The following report was emailed to all Boise Airport Commissioners.





#### **December Commission Report** *Virtual Update*

Rebecca Hupp A.A.E. Boise Airport Director

DECEMBER 2020



## **November Runway Closures**

- November 5: 10L/28R 10am 2pm Routine maintenance
- November 10: 10R/28L 10:15am 11:30am Snow removal, treatment
- November 25: 10R/28L 9:45am 10:45am Snow removal, treatment
- November 25: 10L/28R 10:45am 11:45am Snow removal, treatment



No scheduled closures in December



#### **Construction Update**

- Concourse B Apron Reconstruction
  - Project Completed in 7 months
  - Only one gate impacted per phase
  - Cost: Approximately \$3.2
    million





## **Inaugural Flights**

#### Delta's Atlanta Flight November 20, 2020



#### Allegiant's Palm Springs Flight November 19, 2020





#### **New Nonstop Route Announced**

- Allegiant announced yearround service to Orange County, CA
- Begins February 12, 2021
- Flight operates twice weekly, Friday and Monday
- 21<sup>st</sup> nonstop market for Boise
- Orange County was largest
  unserved market



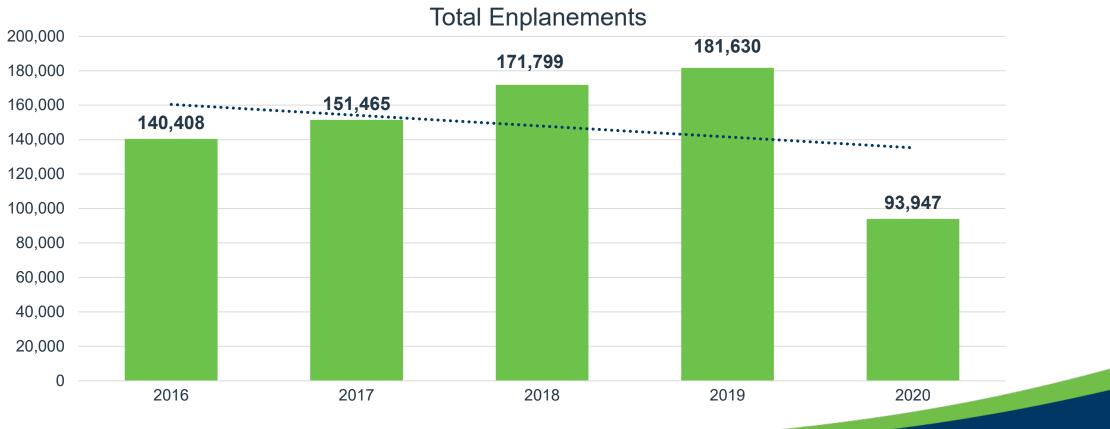




allegiant

#### **October Enplanements**

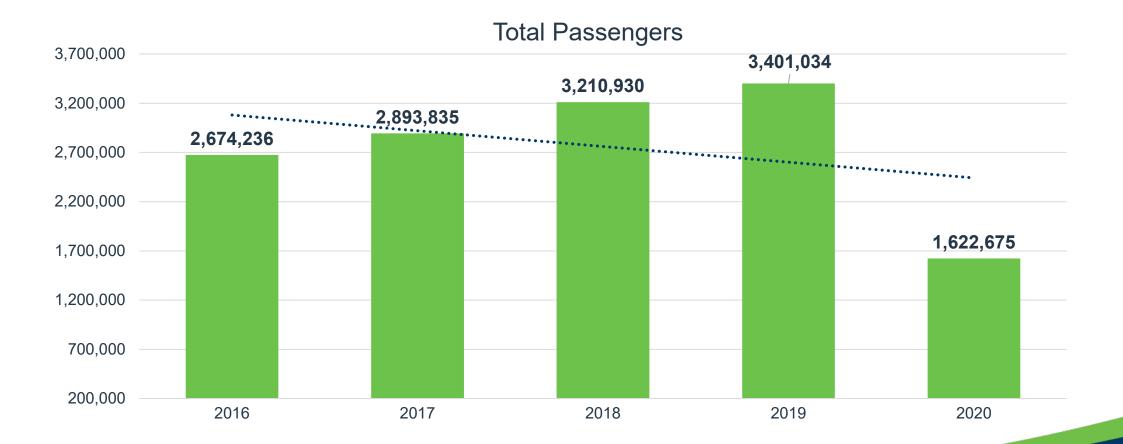
Down 48% October 2020 over October 2019





#### **2020 Total Passengers**

Down 52% over 2019 (through October)





Top 10 Operating Revenue Description	FY 2021	FY 2020	\$ Change	% Change
Parking Lot	\$ 501,496	\$ 1,145,696	\$ (644,200)	-56%
Industrial Land Rent	\$ 326,030	\$ 314,662	\$ 11,368	4%
Terminal Rent – Airlines	\$ 241,418	\$ 288,672	\$ (47,254)	-16%
Rental Car Concession	\$ 194,821	\$ 505,453	\$ (310,632)	-61%
Signatory Airline Landing Fees	\$ 173,247	\$ 315,381	\$ (142,134)	-45%
Advertising	\$ 69,955	\$ 26,857	\$ 43,098	160%
Landings/Freight	\$ 55,576	\$ 78,118	\$ (22,542)	-29%
Terminal Rent – Non-Airlines	\$ 43,956	\$ 44,154	\$ (198)	0%
National Guard Rent	\$ 43,800	\$ 43,801	\$ (1)	0%
Terminal Concessions - Food/Beverage	\$ 40,748	\$ 131,248	\$ (90,500)	-69%
Total Top 10 Operating Revenue	\$ 1,691,046	\$ 2,894,042	\$ (1,202,996)	
Other Operating Revenue	\$ 150,177	\$ 341,495	\$ (191,318)	-56%
Total Operating Revenue	\$ 1,841,223	\$ 3,235,537	\$ (1,394,314)	-43%



Top 10 Operating Expenses Description	FY 2021	FY 2020	\$ Change	% Change
Personnel	\$ 735,601	\$ 680,594	\$ 55,007	8%
Policing Service	\$ 259,092	\$ 244,264	\$ 14,828	6%
Fire Service	\$ 245,173	\$ 245,366	\$ (193)	0%
Indirect Cost Reimbursement	\$ 203,173	\$ 222,088	\$ (18,915)	-9%
R/M – Structural/Electrical/Plumbing	\$ 79,629	\$ 48,890	\$ 30,738	63%
Power	\$ 64,541	\$ 64,896	\$ (355)	-1%
R/M – Fleet Management	\$ 36,377	\$ 69,356	\$ (32,978)	-48%
Janitorial Services	\$ 22,219	\$ 20,492	\$ 1,727	8%
Minor Equipment	\$ 21,732	\$ 29,697	\$ (7,965)	-27%
Risk Management	\$ 15,392	\$ 13,150	\$ 2,242	17%
Total Top 10 Operating Expenses	\$ 1,682,928	\$ 1,638,793		
Other Operating Expense	\$ 80,514	\$ 81,510	\$ (997)	-1%
Total Operating Expense	\$ 1,763,442	\$ 1,720,303	\$ 43,139	3%



# CITY of BOISE COVID-19 UPDATE

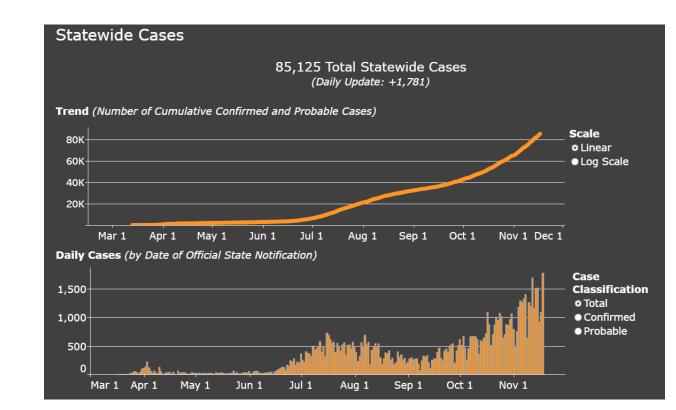




November 2020

#### Situation

- Our community is seeing record numbers of COVID-19 cases
- Health care experts are advising us to do more
- We must take action to protect the health of our community and each other





#### **Our Department**

- Airport continues operations as an essential service
  - Masks required for the public and employees
  - Only people with a business need allowed at the airport
  - Conference rooms closed to public
- Continued/Enhanced Safety Protocols
  - Physical distance of six feet or greater and use of masks
  - Staggered breaks
  - Limited occupancy of offices and vehicles
  - Proper use of protective equipment and regular hand washing
  - If you are feeling ill, stay home and call your supervisor



## Boise Airport

www.iflyboise.com