
The Boise Airport's March Commission Meeting was cancelled due to COVID-19 guidance. The following report was emailed to all Boise Airport Commissioners.



February Runway Closures


- February 12-16: Alternating Runways
 Closed for snow removal/treatment
- February 19: 10R/28L 1:05am 2:00am Snow removal, treatment
- February 19: 10L/28R 2:00am 3:00am Snow removal, treatment

No scheduled closures in March



Lease Updates

- RFP for short-term general aviation office/hangar complex lease
 - Awarded to Jackson Jet Center
 - Pending city council approval
 - Planned lease period through Summer 2022
- Dollar/Thrifty returning through remainder of term (9/30/2021)
 - Operated by Overland West as a licensee
- ITD began to move into the new hangar on February 22



Lease Updates

- U.S. Bank site listed for lease through Colliers, building is now airport owned
 - Potential tenants could include; bank, credit union, coffee or fast-food organization
- Forever Heather vacated their leased space in February
 - Airport will look at future opportunities for space



Air Service Incentive Update

- Thank you for reviewing
- The proposed air service incentive program will be reviewed by Boise City Council
- Allows the airport to remain competitive in recruiting air service



Frontier Restarting Denver Flights

 Frontier Airlines will restart seasonal service to Denver

 Flights will begin June 10 and resume through fall

 Twice weekly service on Thursday and Sunday



Nashville Flights Announced

- Allegiant Airlines will begin nonstop service to Nashville
 - Flights begin May 28, 2021
- Seasonal service through mid-August
- Twice weekly service, Monday and Friday
- Allegiant also had its inaugural flight to Orange County on February 12



JetBlue To Begin Nonstop to JFK

- JetBlue will begin service in Boise July 2, 2021
- Seasonal Service
 - 4 flights weekly, on Monday, Wednesday, Friday, Saturday
 - Redeye flights
- Boise Airport now has 8 commercial airlines flying to 23 nonstop destinations

jetBlue



Boise Chamber Award Nominee

 The Boise Airport was nominated for the Boise Metro Chamber's 2021 Travel Industry Excellence Award

 Winners will be announced at the Chamber Excellence Awards Luncheon on May 6, 2021



Tenant Highlight – Airport Chevron

 Airport Chevron recognized as KTVB 7s Hero

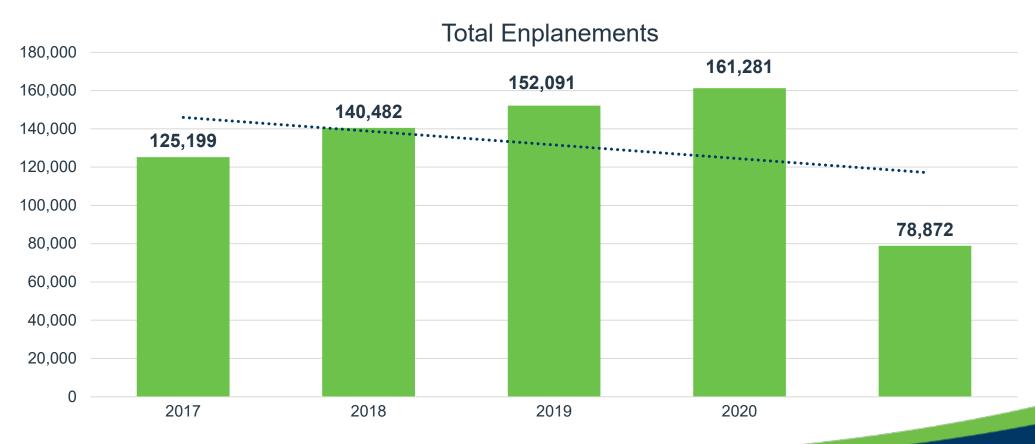
 Staff at the Airport Chevron purchased a new bike for one of their favorite customers

A great story all about kindness



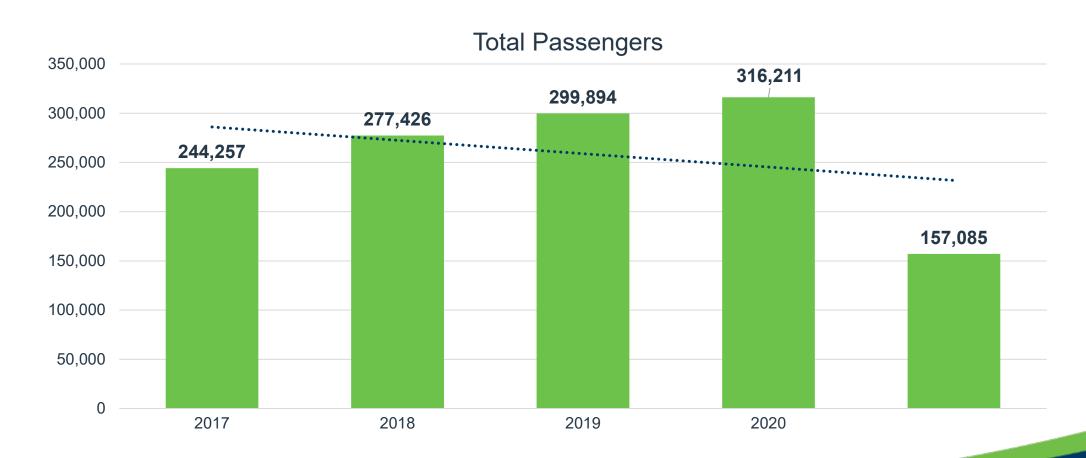
January Enplanements

Down 51% January 2021 over January 2020



2021 Total Passengers

Down 50% over 2020 (through January)



Top 10 Operating Revenue Description	FY 2021	FY 2020	\$ Change	% Change
Parking Lot	\$ 1,949,018	\$ 4,257,570	\$ (2,308,552)	-54%
Industrial Land Rent	\$ 1,377,158	\$ 1,244,621	\$ 132,537	11%
Rental Car Concession	\$ 1,153,566	\$ 2,000,412	\$ (846,846)	-42%
Terminal Rent – Airlines	\$ 1,021,303	\$ 1,207,119	\$ (185,816)	-15%
Signatory Airline Landing Fees	\$ 815,140	\$ 1,168,783	\$ (353,643)	-30%
Landings/Freight	\$ 254,291	\$ 274,604	\$ (20,313)	-7%
Advertising	\$ 222,473	\$ 154,705	\$ 67,768	44%
Terminal Concessions - Retail	\$ 214,393	\$ 400,101	\$ (185,708)	-46%
Terminal Rent – Non-Airlines	\$ 197,612	\$ 203,835	\$ (6,223)	-3%
Terminal Concessions - Food/Beverage	\$ 187,734	\$ 457,522	\$ (269,788)	-59%
Total Top 10 Operating Revenue	\$ 7,392,688	\$ 11,369,272	\$ (3,976,584)	
Other Operating Revenue	\$ 827,853	\$ 967,901	\$ (140,048)	-14%
Total Operating Revenue	\$ 8,220,541	\$ 12,337,173	\$ (4,116,632)	-33%

Top 10 Operating Expenses Description	FY 2021	FY 2020	\$ Change	% Change
Personnel	\$ 3,150,561	\$ 2,762,220	\$ 388,341	14%
Policing Service	\$ 1,036,369	\$ 977,057	\$ 59,312	6%
Fire Service	\$ 980,693	\$ 981,463	\$ (770)	0%
Indirect Cost Reimbursement	\$ 651,334	\$ 657,162	\$ (5,828)	-1%
R/M – Structural/Electrical/Plumbing	\$ 302,346	\$ 372,204	\$ (69,858)	-19%
Parking Management	\$ 296,262	\$ 998,039	\$ (701,777)	-70%
Power	\$ 258,419	\$ 255,039	\$ 3,380	1%
Chemicals	\$ 152,059	\$ 365,247	\$ (213,188)	-58%
R/M – System Maintenance	\$ 124,762	\$ 17,713	\$ 107,049	604%
Janitorial Services	\$ 88,534	\$ 77,815	\$ 10,718	14%
Total Top 10 Operating Expenses	\$ 7,041,340	\$ 7,463,959		
Other Operating Expense	\$ 1,021,950	\$ 1,417,359	\$ (395,409)	-28%
Total Operating Expense	\$ 8,063,290	\$ 8,881,318	\$ (818,028)	-9%

