The Boise Airport's May Commission Meeting was cancelled due to COVID-19 guidance. The following report was emailed to all Boise Airport Commissioners.



April Runway Closures

- April 4: 10R/28L 7:25am 9:00am
 Disabled aircraft
- April 5: 10L/28R 7:00am 4:00pm Routine maintenance
- April 12: 10R/28L 7:00am 4:30pm
 Routine Maintenance
- April 19: 10L/28R 7:00am 5:00pm Routine maintenance
- April 26: 10R/28L 7:00am 4:00pm Routine Maintenance

Scheduled closures in May

 May 5: 10L/28R 7:00am – 4:00pm Routine Maintenance



Federal Mask Mandate

 The federal mask mandate which requires masks be worn in airports has been extended to September 13, 2021

 The airport's public address system reminds passengers/employees every 20 minutes to wear a mask



Crush The Curve Vaccination Site

- Crush the curve held a temporary vaccination site in the airport's economy lot
 - April 1, 2021
 - April 29, 2021
- April 1: 2300 vaccines distributed
- Largest single day vaccination site in Idaho



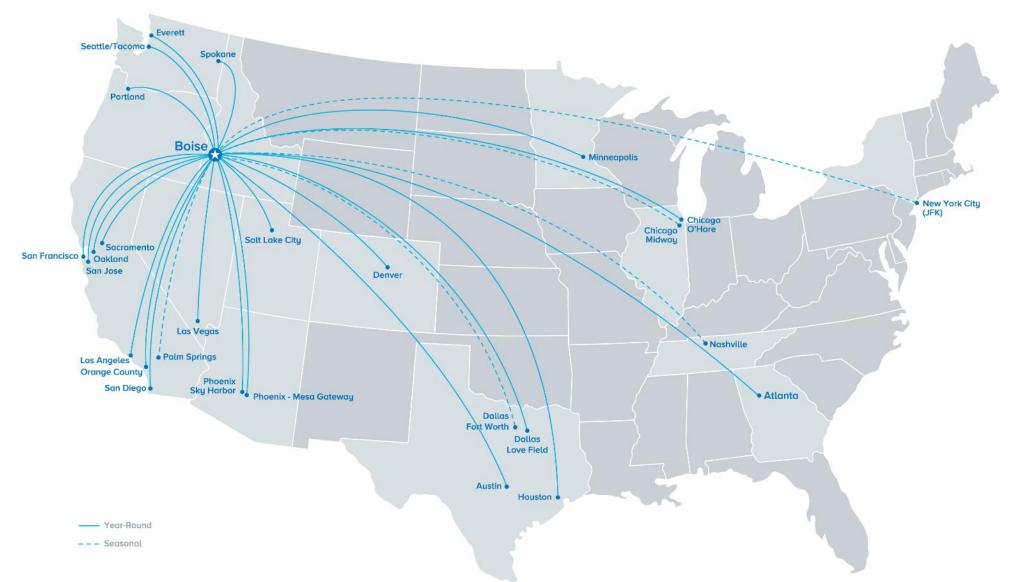
Southwest Adding Flights

Beginning June 6, 2021

- Southwest will bring back daily service to San Diego and San Jose
- Add an additional daily flight to Las Vegas on peak days
 - Monday, Thursday, Friday
- Begin daily summer seasonal service to Chicago-Midway and Orange County
- Begin Sunday Friday 1x daily summer seasonal service to Dallas Love Field



Nonstop Service to 27 Destinations



Employee Achievements

 Congratulations to the following employees for their significant achievement!

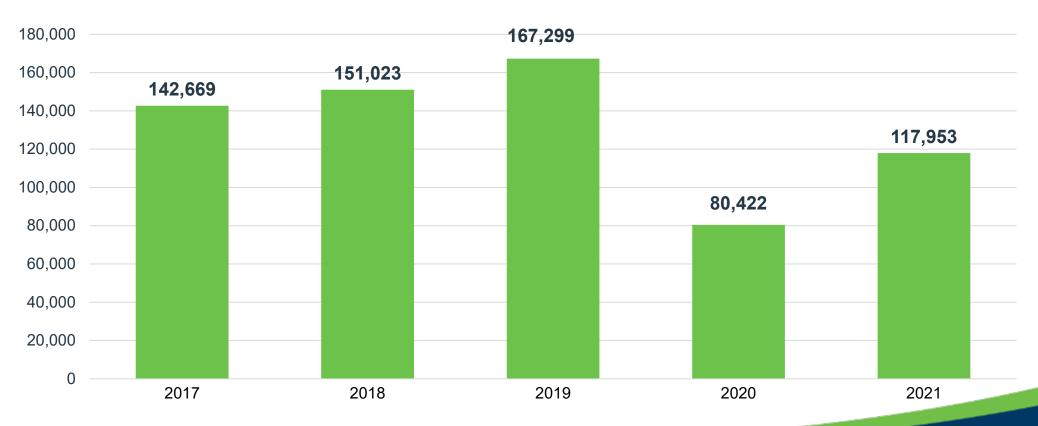


- Jill Singer: AAAE Certified Member
- Jodi Spencer: AAAE Certified Member
- Kathleen Watkins: AAAE ACE Certification



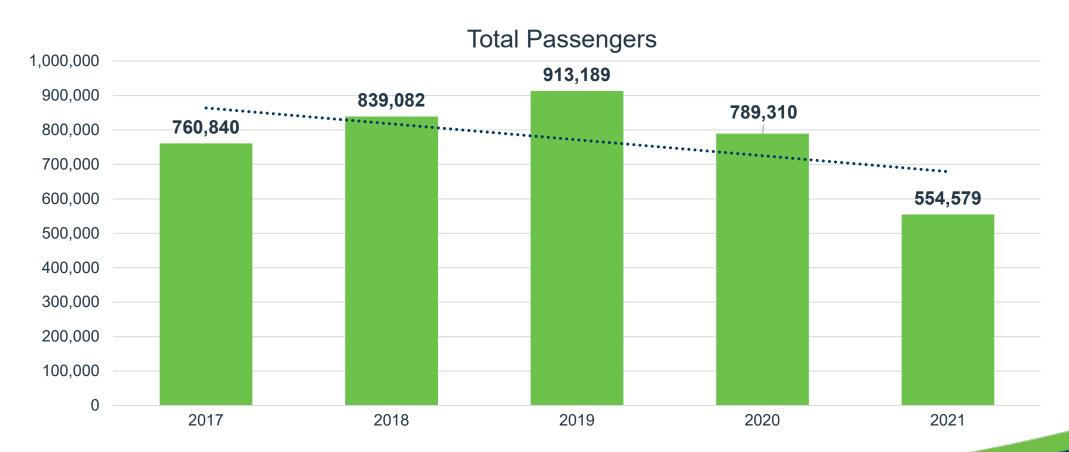
March Enplanements

Up 47% March 2021 over March 2020 Down 35% March 2021 over March 2019

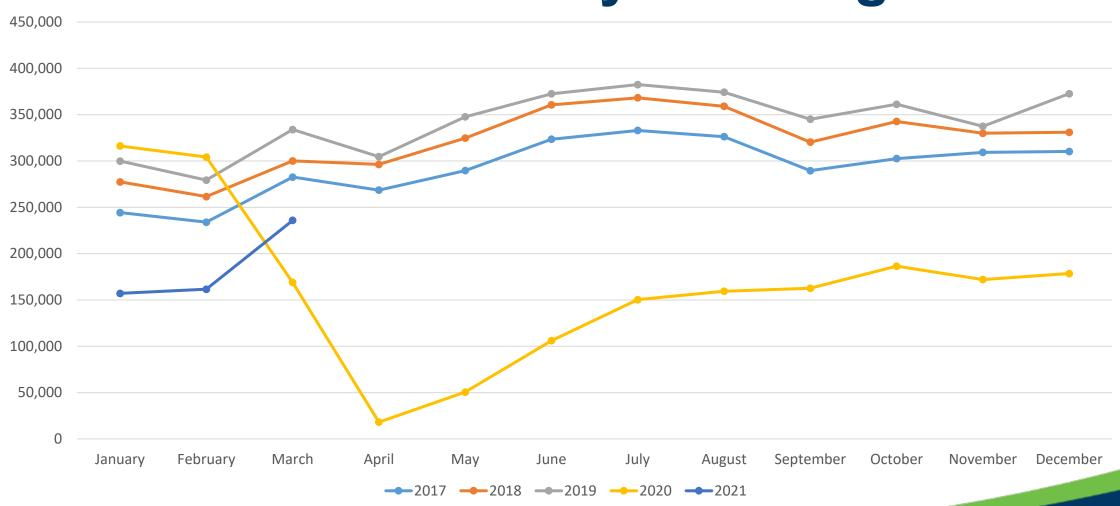


2021 Total Passengers

Down 30% over 2020 (through March) Down 49% over 2019 (through March)



Historic Monthly Passengers



Top 10 Operating Revenue Description	FY 2021	FY 2020	\$ Change	% Change
Parking Lot	\$ 3,271,037	\$ 6,006,434	\$ (2,735,397)	-46%
Industrial Land Rent	\$ 2,033,272	\$ 1,890,207	\$ 143,065	8%
Terminal Rent – Airlines	\$ 1,531,410	\$ 1,811,360	\$ (279,950)	-15%
Rental Car Concession	\$ 1,473,153	\$ 2,844,853	\$ (1,371,700)	-48%
Signatory Airline Landing Fees	\$ 1,168,021	\$ 1,717,718	\$ (549,697)	-32%
Landings/Freight	\$ 376,091	\$ 374,620	\$ 1,471	0%
Terminal Rent – Non-Airline	\$ 297,127	\$ 306,539	\$ (9,412)	-3%
Terminal Concessions - Retail	\$ 266,227	\$ 531,754	\$ (265,527)	-50%
Employee Parking Permits	\$ 235,176	\$ 153,680	\$ 81,496	53%
Terminal Concessions - Food/Beverage	\$ 225,225	\$ 652,482	\$ (427,257)	-65%
Total Top 10 Operating Revenue	\$ 10,876,739	\$ 16,289,647	\$ (5,412,908)	
Other Operating Revenue	\$ 1,258,036	\$ 1,445,930	\$ (187,894)	-13%
Total Operating Revenue	\$ 12,134,775	\$ 17,735,577	\$ (5,600,802)	-32%

Top 10 Operating Expenses Description	FY 2021	FY 2020	\$ Change	% Change
Personnel	\$ 4,678,499	\$ 4,230,572	\$ 447,927	11%
Policing Service	\$ 1,554,554	\$ 1,465,586	\$ 88,968	6%
Fire Service	\$ 1,471,040	\$ 1,472,195	\$ (1,156)	0%
Indirect Cost Reimbursement	\$ 914,447	\$ 913,221	\$ 1,226	0%
Parking Management	\$ 519,975	\$ 1,022,056	\$ (502,081)	-49%
R/M – Structural/Electrical/Plumbing	\$ 434,153	\$ 561,582	\$ (127,429)	-23%
Chemicals	\$ 386,611	\$ 365,247	\$ 21,364	6%
Power	\$ 382,892	\$ 378,828	\$ 4,064	1%
Minor Equipment	\$ 162,095	\$ 132,733	\$ 29,362	22%
R/M – System Maintenance	\$ 143,295	\$ 30,377	\$ 112,918	372%
Total Top 10 Operating Expenses	\$ 10,647,561	\$ 10,572,397		
Other Operating Expense	\$ 1,794,702	\$ 284,981	\$ 1,509,722	530%
Total Operating Expense	\$ 12,442,263	\$ 10,857,378	\$ 1,584,885	15%

